

Malaysia: Your Profit Centre in Asia



www.mida.gov.my

Objective

The objective of this brochure is to enable investors to make a preliminary assessment of the major costs involved in doing business in Malaysia. Investors who require more specific details can contact MIDA headquarters in Kuala Lumpur or the nearest MIDA overseas or state offices for further advice and assistance.

Published by:



The Malaysian Investment Development Authority (MIDA) is the government's principal agency for the promotion and coordination of industrial development in Malaysia. If you are interested in setting up a manufacturing or manufacturing related services project in Malaysia, do contact MIDA for more information as well as assistance in planning your business trip.

Website: www.mida.gov.my

In cooperation with:

One Ringgit Malaysia (RM) is divided into 100 sen. Currently, the Ringgit exchange rate is a floating, market-determined exchange rate. In this brochure, costs quoted in US Dollar are conversions based on US\$1 = RM 4.739 (as at 25 October 2022)

To view exchange rates of the major foreign currencies, please visit the Bank Negara Malaysia's website.

Weighted Average lending rates (WALR): Commercial banks 4.40 % (as at end August 2022)

Source: Bank Negara Malaysia – www.bnm.gov.my

Disclaimer: Although every effort has been made to verify the accuracy of the information contained in this brochure, MIDA will not be held responsible for any damages or losses suffered by any persons or companies arising from the use of this information.



STARTING A BUSINESS

Commission of Malaysia

Main Fees to be Paid to the Companies

Rental Rates for Prime Office Space

Air Cargo Rates Costs of Industrial Land & Factory Building **TAXATION IN MALAYSIA** LIVING IN MALAYSIA 32 Company Tax **Rented Accommodation** Petroleum Income Tax Golf Club Membership Personal Income Tax International School Fees Withholding Tax **Hotel Rates** Sales and Service Tax (SST) **Health Care Excise Duty** Domestic Help **Rates of Capital Allowances Public Transport Average Domestic Airfares** Dining Out in Malaysia Shopping in Kuala Lumpur **HUMAN RESOURCE** 10 **Prices of Selected Consumer Items** Non-dutiable Goods Minimum Conditions of Employment **Statutory Contributions Employment of Expatriates** Wage Rates **USEFUL ADDRESSES** 38 **Relevant Organisations States Agencies UTILITIES MIDA State Offices** MIDA Global Offices **Electricity Rates** Water Rates Sewerage Rates Schedule Waste Treatment Rates Gas and Fuel Costs **Telecommunications Rates Internet Services**

TRANSPORTATION COSTS

Ocean Freight Rates
Courier Service Rates

Container Haulage Rates

27

Starting a Business



Companies doing business in Malaysia must register with the Companies Commission of Malaysia (SSM) under the Companies Act, 2016 (Act 777).



Main fees to be paid to the Companies Commission of Malaysia (SSM)

(Refer to the Companies Regulations 2017)

Matter	RM	US\$
Application for reservation of name of company under section 27 of the Act	RM 50.00 for every thirty days or part thereof with a maximum of 180 days.	US\$10.55 for every thirty days or part thereof with a maximum of 180 days.
Application for incorporation under section 14 of the Act :		
(a) company limited by share	1,000.00	211.00
(b) company limited by guarantee	3,000.00	633.00
(c) unlimited company	1,000.00	211.00
Application for registration of foreign company under section 562 of the Act : (a) with share capital		
i. not more than RM 1,000,000.00	5,000.00	1,055.00
ii. exceeding RM 1,000,000.00 but not exceeding RM 10,000,000.00	20,000.00	4,220.00
iii. exceeding RM 10,000,000.00 but not exceeding RM 50,000,000.00	40,000.00	8,441.00
iv. exceeding RM 50,000,000.00 but not exceeding RM 100,000,000.00	60,000.00	12,661.00
v. exceeding RM100,000,000.00	70,000.00	14,771.00
(b) without share capital	70,000.00	14,771.00

Note: For the full range of fees, please visit SSM's website at www.ssm.com.my Source: Companies Act, 2016 (Act 777) & subsidiary legislations.



Rental Rates for Prime Office Space

Location	RM	US\$
Alor Setar, Kedah	19.00 - 27.00	4.01 – 5.70
Georgetown, Pulau Pinang	Georgetown 26.00 – 38.00 Outside Georgetown 36.00 - 48.00	Georgetown 5.49 – 8.02 Outside Georgetown 7.60 – 10.13
Ipoh, Perak Kuala Lumpur* Petaling Jaya, Selangor Seremban, Negeri Sembilan Melaka	16.00 - 26.00 65.00 - 114.00* 48.50 - 65.00 20.00 - 32.00 26.00 - 38.00	3.38 - 5.49 13.72 - 24.06* 10.23 - 13.72 4.22 - 6.75 5.49 - 8.02
Johor Bahru, Johor	Building Age> 5 Years 25.00 – 38.00 Building Age< 5 Years 38.00 – 48.00	Building Age> 5 Years 5.28 – 8.02 Building Age< 5 Years 8.02 – 10.13
Kuantan, Pahang Kuala Terengganu, Terengganu Kota Bharu, Kelantan Kota Kinabalu, Sabah Kuching, Sarawak	16.00 - 27.00 30.00 - 40.00 15.00 - 28.00 16.00 - 60.00 17.00 - 49.50	3.38 - 5.70 6.33 - 8.44 3.17 - 5.91 3.38 - 12.66 3.59 - 10.45

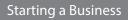
Notes: The Rental above are gross asking rentals per sq. m per month inclusive of service charge

Source: CBRE / WTW Research, August 2022

^{*}Rental excludes Petronas Twin Towers



	Cost of Industrial Land*		Cost of Ready-Built Factory*		
Location	Selling Price per ft²	Quit Rent per Annum	Annual Assessment Rate (% of property value)	Selling Price per ft² of floor area	Rental per ft ² per month
Perlis	RM8.00 – 12.00 US\$1.68 – 2.53	RM296.50 per 100m ² US\$62.57 per 100m ²	8-10	RM436,00.00 US\$92.00	RM0.75 US\$0.16
Kedah (PKNK)	RM5.00 – 20.00 US\$1.05 – 4.22	RM0.80 – 1.60 per m² US\$0.17 – 0.34 per m²	10 – 12	RM50.00 – 70.00 US\$10.55 – 14.77	RM0.50 – 0.70 US\$0.11 – 0.15
Kedah (KHTP)	RM55.00 US\$11.61	RM2,000 – 3,000 per ha. US\$422 – 633 per ha.	8	Not applicable	RM2.00 US\$0.42
Kedah (KSTP)	RM15.00 – 30.00 US\$3.17 – 6.33	Not applicable	Not applicable	Not applicable	Not applicable
Kedah (Northern Gateway)	To be negotiated	Not applicable	Not applicable	Not applicable	Not applicable
Penang	Island (based on the Valuation) Mainland Penang Science Park and Penang Science Park North RM 60.00 US\$12.66 per sf for 60 year leasehold	1. Island : RM 1.29 US\$0.27 Per sqm (minimum RM 300 US\$63.30 Per lot) 2. Mainland : RM 1.08 US\$0.22 Per sqm	MBPP (Island) 12 MBSP (Mainland) 12	Island RM 180.00 – 440.00 U\$\$37.98 – 92.85 Mainland RM 150.00 -350.00 U\$\$31.65 – 73.86	Island RM 2.00 – 3.50 U\$\$0.42 – 0.74 Mainland 1.80 – 2.50 U\$\$0.38 – 0.53
	Batu Kawan IIndustrial Park RM 70.00 US\$14.77 per sf for 60 year leasehold Bandar Cassia Technology Park RM80.00				
Perak	US\$16.88 per sqft RM18.00 – 38.00 US\$3.80 – 8.02	RM 0.40 – 0.90 per ha. US\$0.08 – 0.19 per ha.	10 – 16	RM80 – 180 US\$16.88 – 37.98	RM0.60 – 1.70 US\$0.13 – 0.36
Selangor	RM65.00 – 200.00 US\$13.72 – 42.20	RM2,700 – 24,000 per ha. US\$570 – US\$5,064 per ha.	8 – 13	RM100.00 – 500.00 US\$21.10 – 105.51	RM1.50 – 3.00 US\$0.32 – 0.63
Negeri Sembilan	RM20.00 – 70.00 US\$4.22 – 14.77	RM1,976.84 – 7,700.00 per ha. US\$417 – 1,625 per ha.	8 – 13	RM74.00 – 400.00 US\$15.62 – 84.41	RM0.90 – 1.50 US\$0.19 – 0.32
Melaka	RM35.00 – 59.00 US\$7.38 – 12.45	RM 60 – 240 per 100m ² US\$12.66 – 50.64 per 100m ²	Building 0.35 – 0.55 Vacant Land 0.07 – 0.50	RM200.00 – 350.00 US\$42.20 – 73.86	RM2.00 – 3.50 US\$0.42 – 0.74
Johor	RM25.00- 90.00 US\$5.28 - 18.99	Light Industry: RM1,600 per ha. US\$338 per ha. Medium Industry: RM2,100 per ha. US\$443 per ha. Heavy Industry: RM2,400 per ha. US\$506 per ha.	0.33 – 1.0	RM140.00 – 400.00 US\$29.54 – 84.41	RM1.20 – 3.00 US\$0.25 – 0.63
Pahang	RM7.00 – 21.00 US\$1.48 – 4.43	RM 15.00 – 21.00 per sq meter US\$3.17 – 4.43 per sq meter	7	RM50.00 – 127.00 US\$10.55 – 26.80	RM0.40 - 0.60 US\$0.08 - 0.13
Terengganu	RM1.95 - 12.00(ft²) U\$\$0.41 - 2.53 RM21.00 - RM124.00 (m²) U\$\$4.43 - 26.17 RM84,983.98 - RM500,920.00 U\$\$17,932.89 -	RM0.07 – RM0.40 (ft²) US\$0.01 – 0.08 RM0.70 – RM4.20 (m²) US\$0.15 – 0.89 RM2,832.80 – RM16,698.00 US\$598 – 3,524 (acre)	5 – 10	RM89.95 – RM141.00 US\$18.98 – 29.75 (ft²) Depends on the market price/district	RM0.20 – RM1.13 US\$0.04 – 0.24 (ft ² Depends on the market price/distri
	Price varies depending on type of land with or without complete infrastructure	Price varies depending on type of land with or without complete infrastructure			
	30 years (Lease only)				





Cost of Industrial Land and Factory Building

Cost of Industrial Land*		Cost of Ready-Built Factory*			
Location	Selling Price per ft²	Quit Rent per Annum	Annual Assessment Rate (% of property value)	Selling Price per ft² of floor area	Rental per ft² per month
Kelantan	RM26.00 – 27.00 US\$5.49 – 5.69	RM7,000.00 per ha. US\$1,477 per ha.	5 – 12	RM100.00 – 150.00 US\$21.10 – 31.65	RM0.75 – RM0.85 US\$0.16 – 0.18
Sabah* - KKIP	(Only Lease) RM30.00 – 40.00 US\$6.33 – 8.44 for 30 years	RM0.25 p.s.f. US\$0.05 p.s.f.	2 – 11	Detached RM647.00 – 770.00 US\$137.00 – 162.00 Semi-Detached RM598.00 – 665.00 US\$126.00 – 140.00	Detached RM2.70 – 3.23 U\$\$0.60 – 0.68 Semi-Detached RM2.49 – 2.77 U\$\$0.53 – 0.58
- POIC	Industrial Land: For sale Selling price: RM26.00 psf – RM40.00 U\$\$5.49 – 8.44 psf (prepared land) For lease Lease price: RM1.38 psf – 2.29 U\$\$0.29 – 0.48 psf / year	RM 0.05 p.s.f US\$0.01 p.s.f	-	(Only for rent)	Ready Built Warehouse (only available for rent) Type: Cladded Warehouse - 6 units available Size range from: 15,500 sq. ft - 18,000 sq. ft Rental price: RM1.25 psf - 1.35 psf U\$\$0.26 - 0.28 / month Type: Semi Cladded Warehouse Size: 29,062 sq. ft - 1 unit available Rental price: RM1.20 psf U\$\$0.25 / month
Sarawak	RM8.00 – 20.00 US\$1.69 – 4.22	RM 0.05 / US\$0.01 per m ² (Country Land) RM 0.07-0.27 / US\$0.01 – 0.06 per m ² (Town and Sub urban Land)	5.5 – 25.1	RM 49.00 per ft ² US\$10.34 (based on MINTRED'S current rental and selling price)	RM 0.25 per ft ² US\$0.05 (based on MINTRED'S current rental and selling price)

Source: MIDA

Taxation in Malaysia

Income of any person including a company, accruing in or derived from Malaysia or received in Malaysia from outside Malaysia is subject to income tax.

However, with effect from year of assessment (YA) 2004, income received in Malaysia from sources outside Malaysia by any person other than a resident company carrying on business of banking, insurance, sea or air transport is exempted from income tax.

The income is assessed on a current year basis and the present tax assessment system administered by Inland Revenue Board of Malaysia (IRBM) is Self-Assessment System (SAS). In SAS, taxpayers are required to declare their income honestly and to calculate their tax payable. The responsibilities on the tax matters have been shifted to the taxpayers. They are required to have sufficient tax knowledge in order to assess their tax liability correctly by submitting income tax return form via e-Filing.

The tax rates for YA 2022 are as follows:



Company Tax

Resident and non-resident companies	24%
Resident companies with paid-up capital in respect of ordinary shares of RM2.5 million (US\$527,537) and less at the beginning of the basis period for a year of assessment and with annual sales of not more than RM50 million (US\$10,550,749): • on the first RM600,000 (US\$126,609) chargeable income	17%
on subsequent chargeable income	24%



Petroleum Income Tax

A person carrying on petroleum upstream operations is subject to Petroleum Income Tax (PITA) 1967.	38%
From YA 2010, the assessment system under PITA has changed to the current year basis and the self-assessment system.	



Personal Income Tax

Resident individuals with chargeable income (after deduction of personal reliefs) of more than RM5,000 (US\$1,055) and not more than RM2,000,000 (US\$422,030)	1 - 28%
Resident individuals with chargeable income (after deduction of personal reliefs) of more than RM2,000,000 (US\$422,030)	30%
Non-resident individuals (not entitled to any personal reliefs)	30%



Withholding Tax

Tritimolania iax	
Withholding tax is an amount withheld by the party making payment on income earned by a non-resident individuals or companies and the withheld amount is then remitted to Inland Revenue Board of Malaysia.	
The tax rate is based on classes of income and is stated either in in Income Tax Act 1967 or in the Double Taxation Agreement (DTA). Some classes of income are shown as follows: • Special classes of income which is derived from Malaysia:	10%
 i. Amounts paid for services rendered by the non-resident person in connection with the use of property or rights belonging to or the installation or operation of any plant, machinery or other apparatus purchased from the non-resident person) ii. Amounts paid in consideration of any advice given, or assistance or services rendered 	.0%
in connection with the management and administration of any scientific, industrial or commercial undertaking, venture, project or scheme. iii. Rent or other payment for the use of any moveable property.	
Interest derived from Malaysia	15%
Royalty derived from Malaysia	10%
Remuneration or other income from service performed or rendered in Malaysia by public entertainer	15%
Contract payment:	
i. Payable by the non-resident contractor	10%
ii. Payable by employees of the non-resident contractor	3%
Gains or profits falling under paragraph 4(f) Income Tax Act 1967	10%

Sources: Inland Revenue Board – www.hasil.org.my

Sales and Service Tax (SST)

Sales Services Tax (SST)

Effective from 1 September 2018, the Sales Tax Act 2018 and the Service Tax Act 2018 together with its respective subsidiary legislations are introduced to replace the Goods and Services Tax (GST) Act 2014.

Sales Tax

Under the Sales Tax Act 2018, sales tax is charged and levied on imported and locally manufactured goods either at the time of importation or at the time the goods are sold or otherwise disposed of by the registered manufacturer.

Sales tax administered in Malaysia is a single stage tax imposed on the finished goods manufactured in Malaysia and goods imported into Malaysia.

Sales tax is imposed on taxable goods manufactured in Malaysia by any registered manufacturer at the time the goods are sold, disposed of other than by sales or used other than as a material in the manufacture of goods.

Sales tax on imported goods is charged when the goods are declared, duty paid and released from customs control. Manufacturers who manufacture taxable goods with sales value which exceeds RM500,000 within the period of 12 months, are required to be registered pursuant to Section 12 Sales Tax Act 2018.

Manufacturers who manufacture taxable goods with sales value of RM500,000 and below, have the option to be registered on a voluntary basis under Section 14 of the Sales Tax Act 2018 to enable them to enjoy the facilities given under the Act. Manufacturers who carry out its business as a subcontractor and the total labour charge of the subcontract works exceeds RM500,000 within 12 months, are required to be registered pursuant to Section 12 of the Sales Tax Act 2018.

Rates of Sales Tax

Sales tax is generally at 10%, certain non-essential foodstuffs, alcoholic beverages, tobacco/cigarettes and building materials are taxed at 5% while certain petroleum products and motor oil are taxed at individual specific rates.

Service Tax

Service tax in Malaysia is a form of indirect single stage tax imposed on specified services termed as "taxable services". The Service tax cannot be levied on any service which is not included in the list of taxable services prescribed by the Minister under the First Schedule of Service Tax Regulations 2018.

The Service Tax Act 2018 (STA 2018) applies throughout Malaysia excluding designated areas, free zones, licensed warehouses, licensed manufacturing warehouses and Joint Development Area (JDA).

Taxable Service

Taxable services are any services which are listed in the various categories in the First Schedule of Service Tax Regulations 2018. Any taxable person providing taxable services and exceeding the respective thresholds is required to be registered. The categories are accommodation, food and beverage operator, night-clubs, dance halls, health and wellness centres, private club, golf club and golf driving range, betting and gaming services, professional services and other service providers such as insurance, telecommunication, parking operator, advertising and etc.

Charge to Tax

Service tax is charged on any provision of taxable services provided in Malaysia by a registered person in carrying on his business.

The service tax is due and payable when payment is received for any taxable service provided to a customer by the registered person. The service tax is not chargeable for imported and exported services under the STA 2018.

Rate of Service Tax

The rate of service tax is fixed under the Service Tax (Rate of Tax) Order 2018 and comes into force on 1 September 2018. The rate of service tax is 6% of the price or premium for insurance policy, value of betting and gaming, etc. of the taxable service as determined under section 9 of STA 2018.

Rate of Service Tax for Credit and Charge Cards

The rate of service tax on the provision of credit card or charge card services is RM25 per year on the principal and supplementary card. The service tax is chargeable on the date of the issuance of the card and every 12 months thereafter or part thereof after the issuance of the card or on the date of the renewal of the card and every 12 months thereafter or part thereof after the renewal of the card.

For more information, please visit https://mysst.customs.gov.my/

Source: Royal Custom Malaysia – www.customs.gov.my



Excise Duty

Excise duty is levied on imported and locally manufactured goods under the Excise Act, 1976. The goods are listed under the Excise Duties Order, 2004. Goods include:

Goods	Duty Rate
Motorcars	65% - 105%
4Wheel drives	60% - 105%
Motorcycle	20% - 30%
Beverage, spirits and vinegar	RM1.10 (US\$0.23) and 15% - RM 450 (US\$94.96) per 100% vol per litre
Tobacco and manufactured tobacco substitutes	RM0.40 (US\$0.08) per stick - RM 400 (US\$84.41)

Source: Royal Custom Malaysia – www.customs.gov.my



Rates of Capital Allowances

Capital allowances are given on qualifying capital expenditure. Initial allowances can be claimed on the first year the capital expenditure is incurred while annual allowances can be claimed every year by the straight line method. The rate on allowances for some items are shown in the table below. For industrial building, plant and machinery, companies are advised to verify with the Inland Revenue Board of Malaysia on the specific items which qualify.



Capital Expenditure	Initial Allowance	Annual Allowance
Industrial building	10%	3%
General plant and machinery	20%	14%
Heavy machinery and motor vehicles	20%	20%
Computer and IT equipment	20%	20%
Environmental control equipment	40%	20%
• Others	20%	10%

Sources: Inland Revenue Board – www.hasil.org.my



Income Tax Exemption on Foreign Source Income (FSI)

Income Tax (Exemption) (No.6) Order 2022 [P.U.(A) 235]- Exemption of foreign-sourced dividends				
Qualifying Person:	Qualifying Condition:	Qualifying Income:	Exemption Period:	
i. Resident Individuals (in respect of dividend income received through a partnership business in Malaysia) ii. Limited Liability Partnerships (LLPs) iii. Resident companies	i. The FSI received in Malaysia have been subjected to tax of a similar character to income tax under the law of the territory which the income arises; and ii. The highest rate of tax of a similar character to income tax charged under the law of the territory which the income arises at that time is not less 15%.	Dividend income received in Malaysia from outside Malaysia. Dividend income received in Malaysia from outside Malaysia means " dividend income arising from outside Malaysia which is brought into Malaysia".	From 1 January 2022 to 31 December 2026 (5 years).	

Sources: Inland Revenue Board – www.hasil.org.my

Human Resources





Minimum Conditions of Employment

The Employment Act, 1955 is the main legislation on labour matters in Malaysia.

Paid maternity leave : 60 day

Normal work hours : Not exceeding eight hours in one day or 48 hours in one week

Paid Public holiday : At least 11 gazetted public holidays (inclusive of five compulsory public holidays; National Day,

Birthday of the Yang Dipertuan Agong, Birthday of Ruler/Federal Territory Day, Labour Day and Malaysia day) in one calendar year and on any day declared as a public holiday under section 8

of the Holiday Act 1951

Paid annual leave for employees:

Less than two years of service : 8 days Two or more but less than five : 12 days

years of service

Five years or more : 16 days

Paid sick leave per calendar year:

Less than two years of service: 14 days Two or more but less than five: 18 days

years of service

Five years or more : 22 days

Where hospitalisation is : Up to 60 days (inclusive of the

necessary paid sick leave entitlement stated

above on each calendar year.)

Normal working days : one-and-a-half times the hourly rate of pay

Rest days : two times the hourly rate of pay Public holidays : three times the hourly rate of pay



Minimum Wages Order 2020

Generally, wages in Malaysia are not regulated and it is dependent on the demand and supply of the market forces. The Minimum Wages Order 2020 had laid down the minimum wages to be paid for all employees who fall within the First Schedule of the Employment Act 1955. Minimum wages is defined as basic wages, excluding any allowances or other payments. The minimum wages of RM1,500 (US\$317) was set for Peninsular Malaysia, Sabah, Sarawak and Labuan. No employer shall pay below the stipulated amount. All local and foreign employees shall be entitled to receive the minimum wages as per the Order.



Minimum Retirement Age Act 2012

The minimum retirement age of an employee shall be upon the employee attaining the age of sixty years. The Schedule in the Act exempts certain persons who will not be subject to the Minimum Retirement Age Act 2012. Source: Ministry of Human Resources – www.mohr.gov.my



Human Resources - Statutory Contributions

The statutory contributions under the Employees Provident Fund (EPF) Act 1991 effective 1 July 2022:

Age Group 60 Years and Below (as at 28 February 2020)			
Employers	Employees		
a) Monthly wages RM5,000 (US\$1,055) and below. Statutory rate of 13% of the employees' monthly wages b) Monthly wages exceed RM5,000 (US\$1,055). Statutory rate of 12% of the	Statutory rate of 11% of the employees' monthly wages		
employees' monthly wages (Third Schedule (Part A) of the EPF Act 1991)			
Age Group 60-75 Years			
Employers	Employees		
(i) Malaysian Citizens			
Statutory rate of 4% of the employers monthly wages (Third Schedule (Part E) of the EPF Act 1991)	Statutory rate of 0% of the employees' monthly wages		
(ii) Permanent Residents			
a) Monthly wages RM5,000 (US\$1,055) and below. Statutory rate of 6.5% of the employees' monthly wages	Statutory rate of 5.5% of the employees' monthly wages		
b)Monthly wages exceed RM5,000 (US\$1,055). Statutory rate of 6% of the employees' monthly wages			
(Third Schedule (Part C) of the EPF Act 1991)			

All foreign workers and expatriates and their employers are exempted from statutory contributions. They can, however, elect to contribute and the applicable rates are as follows:

Age Group 60 Years and Below

Employer's share – RM5.00 (US\$1.06) per employee per month Employee's share – 11% of the employees' monthly wages

(Third Schedule (Part B) of the EPF Act 1991)

Source: Employees Provident Fund – www.kwsp.gov.my

Age Group 60-75 Years

Employer's share – RM5.00 (US\$1.06) per employee per month Employee's share – 5.5% of the employees' monthly wages

(Third Schedule (Part D) of the EPF Act 1991)

^{*} Minimum paid annual leave to be provided for employees.

Payment for overtime work:* Minimum paid sick leave to be provided for employees.

Statutory Contributions

Employees' Social Security Act 1969 (Act 4)

The Social Security Organisation (PERKESO) provides social security protection to employees and their dependants in the event of contingencies through two social security schemes under the Employees' Social Security Act 1969 (Act 4). The objective of both schemes is to guarantee cash payment and benefits in kind to employees and their dependents in the event of a contingency. The two schemes are:

• Employment Injury Scheme • Invalidity Scheme

Employment Injury Scheme

Employment Injury Scheme provides protection to employees against work-related accidents or occupational diseases arising out of and in the course of employment in an industry. The benefits provided under the Employment Injury Scheme are Medical Benefit, Temporary Disablement Benefit, Permanent Disablement Benefit, Constant-attendance Allowance, Dependants' Benefit, Funeral Benefit, Facilities for Physical or Vocational Rehabilitation and Education Benefit.

Invalidity Scheme

The Invalidity Scheme provides 24-hour coverage to employees against invalidity or death due to any cause not connected with his employment. However, the employee must fulfil certain conditions to be eligible for Invalidity Scheme benefits such as the extend of morbid condition and the ability to earn a living. Benefits provided under this scheme are Invalidity Pension, Invalidity Grant, Constant-attendance Allowance, Survivors' Pension, Funeral Benefit, Facilities for Physical or Vocational Rehabilitation and Education Benefit.

Contributions

Under Act 4, contributions to PERKESO are compulsory for eligible employers and employees. The monthly contributions for the schemes under this Act are classified into 2 categories:

First Category

For employees who are less than 60 years of age, the contribution is paid by both the employer and employee, for the protection under the Employment Injury Scheme and the Invalidity Scheme. The rate of contribution under this category comprises 1.75% of employer's share and 0.5% of employee's share based on the employee's monthly wages according to the contribution schedule.

Second Category

For employees who have attained 60 years of age and new employees who are 55 years of age without prior contributions, for the protection under the Employment Injury Scheme only. The rate of contribution under this category is 1.25% of employees' monthly wages based on the contribution schedule, which is paid by the employers.

Employer's Eligibility

Any employer who hires one or more employees as defined under Act 4 is required to register and make contributions to PERKESO.

Employee's Eligibility

All employees who are Malaysian citizens or permanent residents, employed under a contract of service or apprenticeship in the private sector and contractual / temporary staff of Federal / State Government as well as Federal / State Statutory Bodies are required to be registered and covered by PERKESO. The rate of contribution is capped at a monthly wage ceiling of RM5,000.00 (US\$ 1,115.08).

Employees exempted from the coverage of Act 4 are permanent employees of Federal and State Government.

Self-Employment Social Security Act 2017 (Act 789)

The Self-Employment Social Security Act 2017 (Act 789) came into force on 1 June 2017. Initially, the Self-Employment Social Security Scheme (SKSPS) under this Act covers the self-employed in the Passenger Transportation Sector such as self-employed taxi drivers and individuals providing similar services including e-hailing drivers and self-employed bus drivers. The coverage of the scheme has since been extended to the self-employed in 19 more sectors, which are Good & Food Transportation, Agriculture, Livestock, Forestry, Fisheries, Food, Construction, Manufacturing, Hawkers, Accommodation Premises, Online Business, Information Technology, Data Processing, Agents, Professional Services, Support Services, Arts, Household Services, and Beauty and Healthcare.

At present, it is mandatory for the self-employed in the Passenger Transportation, and Good & Food Transportation sectors to register with SKSPS.

The SKSPS provides protection to self-employed insured persons against employment injuries and occupational diseases. Self-employment injury means injury suffered by the self-employed caused by an accident or an occupational disease due to or during self-employment activity including while travelling for the purpose of self-employment activity. This scheme provides benefits such as medical, temporary disablement, permanent disablement, constant-attendance, dependants, funeral, education as well as facilities for physical or vocational rehabilitation. The duration of protection is 12 months from the date and time the contribution is paid.

Employment Insurance System Act 2017 (Act 800)

The Employment Insurance System (EIS) coverage under the Employment Insurance System Act 2017 (Act 800) was implemented in January 2018 to provide immediate financial assistance to insured workers who lost their employment. The affected workers will also be assisted to find new jobs and if necessary, are given training to improve their employability.

EIS Objectives

- i. Provide immediate financial assistance as income replacement to insured workers who have lost their jobs
- ii. Provide employment services to unemployed workers through the Re-Employment Placement Programme
- iii. Act as a job brokerage to match jobseekers to vacancies based on their skills and competencies
- iv. Train insured workers to equip them with the relevant skills required by the labour market
- v. Provide Labour Market Insights (LMI) to the public and policymakers

Statutory Contributions

EIS Coverage

- All employers in the private sector are required to pay monthly contributions for each of their employees. (Government employees and the self-employed are exempted).
- ii. An employee is defined as a person who is employed by an employer for wages under a contract of service or apprenticeship. The contract of service or apprenticeship may be expressed or implied and may be oral or in writing.
- iii. All employees aged 18 to 60 are required to contribute. However, employees aged 57 and above who have not previously contributed to EIS, are exempted.
- iv. Contribution rates are capped at insured salary of RM5,000.00 (US\$ 1,055).

EIS Contribution Rate

Employee: 0.2% of the employee's monthly wages Employee: 0.2% of the employee's monthly wages

EIS Benefits

- Job Search Allowance (JSA)
- Reduced Income Allowance (RIA)
- Training Fee (TF)

- Training Allowance (TA)
- Early Re-Employment Allowance (ERA)
- Career Counselling

• Re-Employment Placement Programme

Extension of Social Security Coverage

Spouses of Business Owners

Starting from 1 July 2018, PERKESO's social security protection has been extended to husbands or wives working for their spouses' businesses. They are covered under the Employees' Social Security Act 1969 (Act 4) and the Employment Insurance System Act (Act 800).

Previously, they were excluded from the social security protection as they were not eligible to register or contribute under both Acts. Effective 1 July 2018, it is compulsory for any employer who employs his or her spouse to work in her or his business enterprise, to register and contribute to PERKESO under Act 4 and Act 800, based on the procedure and rate of contribution stipulated by both Acts.

Foreign Workers

PERKESO has also extended its coverage to all legal foreign workers (excluding domestic servants) in Malaysia, effective 1 January 2019. They are covered by the Employment Injury Scheme under Act 4. The rate of contribution is 1.25% of the worker's insured monthly wages and to be paid by the employer. The Employment Injury provides protection to an employee against accidents or occupational diseases arising out of and in the course of his employment as well as commuting accidents.

Domestic Workers

The extension of social security coverage to domestic workers took effect on 1 June 2021. However, employers were given a cooling off period until 31 May 2022 to register their domestic workers and contribute to PERKESO. With this extension, domestic workers who are Malaysian citizens, permanent residents, and temporary residents, are covered by the Employment Injury Scheme and the Invalidity Scheme under Act 4 as well as the Employment Insurance System (EIS) under Act 800. For foreign domestic workers, they are covered by the Employment Injury Scheme only under Act 4.

With effect from 1 June 2022, it is mandatory for all employers and domestic workers to register and contribute to PERKESO. Under Act 4, employer's contribution constitutes 1.25% of domestic worker's monthly salary for the Employment Injury Scheme and 0.5% for the Invalidity Scheme, while domestic worker contributes 0.5% of his or her monthly salary to the Invalidity Scheme. Under Act 800, each employer and domestic worker contributes 0.5% of the worker's monthly salary, respectively, to the Employment Insurance System.

Return to Work Programme (RTW)

The RTW programme was introduced in 2007 as a proactive approach in helping PERKESO's insured workers suffering from employment injury or illness to safe and productive work as soon as it is medically possible or when maximum recovery is achieved, with the primary focus on minimizing the impact of injuries or disabilities. This programme involves careful planning and coordination by a Case Manager who manages the implementation and coordination of the rehabilitation plan with healthcare providers and the patient while promoting cost-effective care.

Following successful rehabilitation treatment, injured workers would be able to resume working and continue financially supporting themselves and their families as well as become part of the nation's productive workforce again, thus contributing to the country's economic growth.

PERKESO Tun Razak Rehabilitation Centre (TRRC)

The PERKESO TRRC, located in Bandar Hijau, Melaka, is an international standard rehabilitation centre providing physical rehabilitation programme that integrates physiotherapy, occupational therapy, neuro-robotic therapy, sensory therapy, work hardening, industrial rehabilitation as well as prosthetic and orthotic. TRRC, which commenced operations on 1 October 2014, also provides a variety of reskilling and upskilling modules in its Vocational Rehabilitation programme to support the RTW Programme in ensuring the safe return of injured workers to productive work.

TRRC also houses Neuro-Robotics Rehabilitation and Cybernics Centre, the first in ASEAN region and the fourth in the world that offers Cybernics treatment with a complete range of Cyberdyne HAL® (Hybrid Assistive Limb®) equipment. This centre, established in collaboration with Cyberdyne Inc. Japan, provides advanced neuro-robotics rehabilitation treatment for patients with spinal cord or brain injuries such as paralysis and neurodegenerative diseases.

Statutory Contributions

Health Screening Programme (HSP)

PERKESO introduced the Health Screening Programme (HSP) in 2013 as part of efforts to promote and nurture healthy lifestyle while at the same time, facilitate early detection and prevention of non-communicable diseases among workers. The distribution of health screening vouchers to eligible insured Malaysian workers has been replaced by a new digital platform, known as SEHATi. SEHATi is accessible via a mobile application for employees, and via a portal for service panels such as clinics, laboratories, and mammogram centres. The HSP is offered to employees who contribute to PERKESO's Invalidity Scheme, aged 40 and above as well as those between 30 and 39 who have health risks.

Vision Zero

PERKESO, which promotes awareness and prevention of accidents in the workplace, has adopted 'Vision Zero', which is a global campaign launched by the International Social Security Association (ISSA) in 2017. Vision Zero is a transformational approach to prevention that integrates the three dimensions of safety, health, and well-being at all levels of work. Vision Zero introduces 7 Golden Rules as practical steps to promote a prevention culture in the workplace.

PERKESO Prihatin Squad

The PERKESO Prihatin Squad, which was introduced in 2016, operates in all PERKESO offices throughout the country. It was established to facilitate efforts to help PERKESO's insured persons who are involved in accidents, illnesses, or death by taking proactive action to ensure that the eligible workers or their dependants receive PERKESO benefits as soon as possible. Members of the Squad are always alert on news regarding any accidents or mishaps from various channels including the mass media, social media and other reliable sources such as other government agencies, NGOs and community leaders.

Social Synergy Programme

PERKESO has taken the initiative to establish a centralised, systematic and comprehensive social security ecosystem in the country through the setting up of a Social Synergy Programme. Launched in 2017, the Social Security Programme is a holistic social security platform that combines Social Insurance, Social Assistance and Labour Market Intervention. This innovative initiative, supported by strategic collaborations with various partners such as government agencies, NGOs and community leaders, seeks to address issues facing the people such as poverty and the fragmented social protection system that lead to overlapping social security benefits. The synergy between the partners under this social security network is backed by MYSynergy System, which is set to be the largest social security data hub in Malaysia.

Source: Social Security Organisation (PERKESO) – www.perkeso.gov.my

(Act 612) Pembangunan Sumber Manusia Berhad Act 2001

The Pembangunan Sumber Manusia Berhad Act 2001 (PSMB Act 2001) is an act that governs the role, responsibility, function and authority of the Human Resource Development Corporation (HRD Corp). The Act maps out the provisions for the imposition and collection of the human resources development (HRD) levy for the purpose of funding the training and development of employees, apprentices and trainees; the establishment and the administration of the Fund by the Corporation; and all other related matters.

Every employer covered under the First Schedule of the Act are required to pay the human resources development levy for its employees at the rate of one per centum of their monthly wages.

Eligibility Criteria for Registration

Mandatory Category (1% Levy)	Employers with 10 Malaysian Employees and above
Voluntary Category (0.5% Levy)	Employers with 10 Malaysian Employees and above

NOTE: The full list of sectors can be found at www.hrdcorp.gov.my.

As the custodian of Malaysia's training and development initiatives, HRD Corp is responsible for overseeing skills training programmes for all Malaysians. This was done to support the national agenda and key economic priorities.

HRD Corp's schemes and initiatives can be divided into two (2) primary categories TRAINING SCHEMES AND OTHER INITIATIVES Training Schemes Other Programmes & Strategic Initiatives **HRD Corp Claimable Courses** RISE4WRD Industry Training Scheme (ITS) Recognition of Prior Experiential Learning (RPEL) Upskill Malaysia Future Workers Training (FWT) On-the-Job Training (OJT) **HRD Corp Placement Centre** Computer - Based Training (CBT) Jana'Preneur Information Technology (IT) National Human Resource Centre (NHRC) e-LATIH Recognition of Prior Learning (RPL) Training Facilities & Renovation (ALAT) HRD Corp e -venue **HRD Corp Microcredentials** Second Chances and Opportunities for People to Excel (SCOPE) NATIONAL **AGENDA** Technical and B40 Groups and Small Medium Industry Revolution 4.0 U nemployed Enterprise (SME) (IR4.0) Graduat es and Training (TVET) Communities

NOTE: Details of all schemes and initiatives can be found at www.hrdcorp.gov.my. Source: Pembangunan Sumber Manusia Berhad (PSMB) - www.hrdcorp.gov.my



Employment of a Foreign Expert (Expatriate)

An employment pass is issued to a foreign expert to be employed and remain in Malaysia in accordance to the regulation prescribed in the Immigration Act / Regulation 1959/63. Application submission strictly via esd.online at MyXpats. An Approval Letter for Key Post & Term Post is required for Employment Pass Assessment & Approval by Expatriate Service Division MIDA is appointed as an Agency to approve Key Post & Term Post for Manufacturing Companies.

No.	Types of Passes	Fee
1.	Employment Pass Employment Pass Category I Minimum Salary Of RM10,000.00 Employment Pass Category II Minimum Salary Of RM5,000.00 Employment Pass Category III Minimum Salary Of RM3,000.00 Duration of Employment Pass approval is subject to the Post and Employment Contract; Category I Minimum of (5) years Category II Minimum of (2) years Category III Maximum of (12) months & 2 extension	MyXpats: Application Processing Fee RM800.00 (excluding SST 6%) Immigration: Employment Pass for Key Post - RM300.00 Employment Pass for Term Post - RM200.00 Employment Pass Processing fee - RM125.00 Visa (subject to the country of origin)
2.	Employment Pass Category I & II; Dependent Pass (DP) for dependents (spouse and children below 18 years old) Social Visit Pass (PLS) for dependents (mother and father, mother and father in law, common law wife / husband, children / step children / adopted children 18 – 25 years old) Visit Pass (Temporary Employment) (VPTE) Maid (below 45 years old) Duration of stay is same as the principal (EP Holder) Employment Pass Category III - Dependents are not permitted.	MyXpats: Application Processing Fee RM450. Immigration: Dependent Pass - RM90.00 Social Visit Pass - RM90.00 Processing fee - RM50.00 Visa (subject to the country of origin) Immigration: VP(TE) - RM60.00 Processing Fee - RM125.00 Levi (as per country of origin)
3.	Professional Visit Pass (PVP) - professionals in technical services (expertise required by invitation / sponsorship). Duration of stay upon approval maximum (12) months	MyXpats: Application Processing Fee RM800.00 Immigration: PVP - RM360.00 No Processing Fee Visa (subject to the country of origin)
4.	Resident Pass Talent (RPT) for highly talented individual and Malaysian Diaspora subjected to be determine by Talent Corporation Malaysia (TC) Duration of stay upon approval (10) years	MyXpats: Submission of application Fee - RM530.00 Application for Principal / Spouse Fee - RM2,531.28 Application for Dependent Fee - RM2,279.00 Immigration: RP(T) - RM500.00 No Processing Fee Multiple Entry Visa (subject to the country of origin)

Source: Immigration Department - www.imi.gov.my




Salaries of Executives in the Manufacturing Sector

In manufacturing sector, the average basic monthly salary of the Executives ranges from RM4,248 (US\$ 896) (Executives) to RM29,030 (US\$ 6,126) (Top Executives). The following table shows the average minimum and maximum of salary range for selected Executives position.

	RM		US\$	
EXECUTIVE POSITION	Min	Max	Min	Max
General Manager	16,032	29,822	3,383	6,293
Financial Controller/Director	18,584	38,246	3,922	8,070
Finance/Accounts Manager	7,470	13,142	1,576	2.773
Finance/Accounts Executive	2,857	5,305	603	1,119
Administration Executive	2,967	5,127	626	1,082
Sales Manager	7,560	12,649	1,595	2,669
Business Development Manager	7,836	13,418	1,654	2,831
Customer Service/Support Executive	3,002	6,951	633	1,467
Human Resource Manager	7,364	12,934	1,554	2,729
Human Resource Executive	2,946	5,650	622	1,192
Senior Production/Manufacturing Manager	11,929	20,434	2,517	4,312
Production Planner/Controller	3,505	6,795	740	1,434
Chief Engineer/Engineering Manager	9,073	15,797	1,915	3,333
Process Engineer	3,510	7,100	741	1,498
Production Engineer	3,346	6,819	706	1,439
Industrial Engineer	3,488	6,875	736	1,451
Security Manager	7,150	14,400	1,509	3,039
Safety Executive	3,420	6,324	722	1,334
Quality Assurance Manager	7,327	14,008	1,546	2,956
Quality Assurance Executive	3,001	5,520	633	1,165
Purchasing Manager	7,735	12,978	1,632	2,739
Logistics/Shipping Manager	8,325	13,396	1,757	2,827
IT Manager	7,759	14,165	1,637	2,989
IT Executive	3,114	5,967	657	1,259
Industrial Nurse	2,768	5,288	584	1,116

Source: MEF Salary Survey for Executives 2021 – www.mef.org.my









Salaries of Non -Executives in the Manufacturing Sector

An analysis of the salaries of Non Executives in the manufacturing sector shows at the average monthly basic monthly salary ranged from RM1,448 (US\$306) (Unskilled Employees) to RM3,492 (US\$737) (Supervisors). The following table shows the average minimum and maximum of salary range for selected Non Executives position.

	RM		US\$	
NON-EXECUTIVE POSITION	Min	Max	Min	Max
Administration Supervisor	2,791	4,758	589	1,004
Administration Clerk	1,621	3,256	342	687
General Clerk	1,568	3,124	331	659
Senior Accounts Clerk	1,747	3,402	367	718
Human Resource Supervisor	2,320	4,203	490	887
Human Resource Clerk	1,513	2,537	319	535
Safety Supervisor	2,435	4,874	514	1,028
Chargeman (Medium Pressure)	2,511	4,712	530	994
Production Supervisor	2,311	4,656	488	982
Line Leader	1,485	3,002	313	633
Boilerman	2,125	3,987	448	841
Electrician	1,633	3,526	345	744
Production Clerk	1,497	2,988	316	631
Machinist	1,538	3,366	325	710
Operator (Semi-Skilled)	1,213	2,173	256	459
Operator (Unskilled)	3,122	4,775	659	1,008
Purchasing Supervisor	1,953	3,697	412	780
Purchasing Assistant	2,947	4,733	622	999
Logistics/Shipping Supervisor	1,766	3,532	373	745
Shipping Assistant	2,100	4,148	443	875
Marketing/Sales Assistant	2,644	4,614	558	974
Quality Assurance/Control Inspector/Technician	1,373	3,012	290	636
Quality Assurance/Control Clerk	1,415	3,012	299	636
Lorry/Truck Driver	1,602	3,198	338	675
Forklift Driver	1,430	2,984	302	630

Source: MEF Salary Survey for Non Executives 2021 - www.mef.org.my







Utilities





Electricity Rates

Peninsular Malaysia

Tenaga Nasional Berhad (TNB) is the main electricity power generator and supplier in Peninsular Malaysia.

This tariff is effective from 1st January 2017 and supersedes the previous tariff schedule which was effective from 1st January 2014.

However, as informed, no changes in electricity tariffs have been made by the government for a period of 3 years from 1 January 2018 to 31 December 2020, the rate remains as it has since last 2015.

As a matter of fact, the tariffs for SIT (special industrial tariffs) have been abolished since January 2016 for new consumers, while for existing users the rate is reduced by 2% per annum until 2020.

Tariff Category	Unit	New Rates (1 January 2017)
		sen / US cent
Tariff B - Low Voltage Commercial Tariff		
For overall monthly consumption between 0-200 kWh per month:		
For the first 200 kWh (1 -200 kWh) per month	sen/kWh	43.5 / 9.18
For the next kWh (201 kWh onwards) per month	sen/kWh	50.9 / 10.7
Minimum Monthly Charges Tariff C1 - Medium Voltage General Commercial Tariff	RM	7.20 / 1.52
For each kilowatt of maximum demand per month	RM/kW	30.30 / 6.39
For all kWh	sen/kWh	36.5 / 7.7
Minimum Monthly Charges	RM	600.00 / 127.00
Tariff C2 - Medium Voltage Peak/Off-Peak Commercial Tariff	1000	000.007 127.00
For each kilowatt of maximum demand per month during the peak period	RM/kW	45.10 / 9.52
For all kWh during the peak period	sen/kWh	36.5 / 7.7
For all kWh during the off-peak period	sen/kWh	22.4 / 4.73
Minimum Monthly Charges	RM	600.00 / 127.00
Tariff D - Low Voltage Industrial Tariff		
For overall monthly consumption between 0-200 kWh per month:		
For the first 200 kWh (1 -200 kWh) per month	sen/kWh	38.0 / <mark>8.02</mark>
For the next kWh (201 kWh onwards) per month	sen/kWh	44.1 / <mark>9.31</mark>
Minimum Monthly Charges	RM	7.20 / 1. 52
Tariff Ds – Special Industrial Tariff (for consumers who qualify only)		
For all kWh	sen/kWh	44.0 / 9.28
Minimum Monthly Charges	RM	7.20 / 1. <mark>52</mark>
Tariff E1 - Medium Voltage General Industrial Tariff		
For each kilowatt of maximum demand per month	RM/kW	29.60 / 6.25
For all kWh	sen/kWh	33.7 / <mark>7.11</mark>
Minimum Monthly Charges	RM	600.00 / 127.00
Tariff E1s – Special Industrial Tariff (for consumers who qualify only)		
For each kilowatt of maximum demand per month	RM/kW	23.70 / 5.00
For all kWh	sen/kWh	33.6 / <mark>7.09</mark>
Minimum Monthly Charges	RM	600.00 / 127.00
Tariff E2 - Medium Voltage Peak/Off-Peak Industrial Tariff		
For each kilowatt of maximum demand per month during the peak period	RM/kW	37.00 / 7.81
For all kWh during the peak period	sen/kWh	35.5 / 7.49
For all kWh during the off-peak period	sen/kWh	21.9 / 4.62
Minimum Monthly Charges	RM	600.00 / 127.00
Tariff E2s - Special Industrial Tariff (for consumers who qualify only)		
For each kilowatt of maximum demand per month during the peak period	RM/kW	37.00 / <mark>7.81</mark>
For all kWh during the peak period	sen/kWh	35.5 / 7.5
For all kWh during the off-peak period	sen/kWh	21.9 / 4.6
Minimum Monthly Charges	RM	600.00 / <mark>127.00</mark>

Electricity Rates

Tariff E3 - High Voltage Peak/Off-Peak Industrial Tariff		
For each kilowatt of maximum demand per month during the peak period	RM/kW	35.50 / 7.49
For all kWh during the peak period	sen/kWh	33.7 / <mark>7.1</mark>
For all kWh during the off-peak period	sen/kWh	20.2 / 4.3
Minimum Monthly Charges	RM	600.00 / <mark>127.00</mark>
Tariff E3s - Special Industrial Tariff (for consumers who qualify only)		
For each kilowatt of maximum demand per month during the peak period	RM/kW	35.50 / <mark>7.49</mark>
For all kWh during the peak period	sen/kWh	33.7 / <mark>7.1</mark>
For all kWh during the off-peak period	sen/kWh	20.2 / 4.3
Minimum Monthly Charges	RM	600.00 / <mark>127.00</mark>

Source: Tenaga Nasional Berhad - www.tnb.com.my

Sabah

Sabah Electricity Sdn. Bhd. (SESB) generates and distributes electricity in the State of Sabah and the Federal Territory of Labuan, Malaysia's international offshore financial centre.

Effective 1st January 2014, the new electricity tariff for Sabah is as follows:

Commonsial Tauiffe for offices shows vestaurants and hotals	per	per kWh		
Commercial Tariffs - for offices, shops, restaurants and hotels	sen	US cents		
Tariff CM1 (Low Voltage Commercial Tariff)				
1st 200kWh(1-200 kWh)/month	38.5	8.12		
Next kWh(201 kWh onwards)/month	39.5	8.34		
Minimum charge per month: RM15 (US\$3.17)				
Tariff CM2 (Medium Voltage General Commercial Tariff)				
All units	32.4	6.84		
For each kW of maximum demand per month (RM)	23.20	4.90		
Minimum charge per month: RM1,000 (US\$211)				
Tariff CM3 (Medium Voltage Peak/Off-Peak Commercial Tariff)				
For all kWh during the peak period	32.4	6.84		
For all kWh during the off-peak period	19.5	4.12		
For each kW of maximum demand per month during peak period (RM)	32.60	6.88		
The minimum monthly charge is RM1,000 (US\$211)				

Industrial Tariffs - for factories	per kWh		
iliuustilai lalliis - loi lactories	sen	US cents	
Tariff ID1 (Low Voltage Industrial Tariff)			
All units (RM) Minimum charge per month: RM15 (US\$3.17)	37.60	7.93	
Tariff ID2 (Medium Voltage General Industrial Tariff)			
All units For each kW of maximum demand per month (RM) Minimum charge per month: RM1,000 (US\$211)	26.8 21.75	5.66 4.59	
Tariff ID3 (Medium Voltage Peak/Off-Peak Industrial Tariff)			
For all kWh during the peak period For all kWh during the off-peak period For each kW of maximum demand per month during peak period (RM) The minimum monthly charge is RM1,000 (US\$211)	28.6 18.0 28.00	6.04 3.80 5.91	

Source: Sabah Electricity Sdn. Bhd. - www.sesb.com.my

Electricity Rates

Syarikat SESCO Berhad (SESCO) generates and distributes electricity in the State of Sarawak.

Commonsial Touisse for officer sharp restaurants and hotels	per kWh		
Commercial Tariffs - for offices, shops, restaurants and hotels	sen	US cents	
Tariff C1 - Commercial			
1 – 100 units	20.0	4.2	
1 – 200 units	24.0	5.1	
1 – 300 units	26.0	5.5	
1 – 400 units	28.0	5.9	
1 – 500 units	30.0	6.3	
1 – 3000 units	31.5	6.6	
1 – 10000 units	32.0	6.8	
1 – 20000 units	31.0	6.5	
1 – above 20000 units	30.0	6.3	
Minimum charge per month: RM10 (US\$2.11)			
Tariff C2 – Commercial Demand			
All units	24.5	5.2	
For each kW of maximum demand per month: RM16 (US\$3.38)			
Minimum charge: RM16 (US\$3.38) per kW x billing demand			
Tariff C3 – Commercial Peak / Off Peak Demand			
Peak period (0700-2400 hours)	24.5	5.2	
Off-peak period (0000-0700 hours)	13.9	2.9	
For each kW of maximum demand per month during peak period:			
RM20 (US\$4.22)			
Minimum monthly charge: RM20 (US\$4.22) per kW x billing demand			

Industrial Tariffs - for factories	per kWh		
iliuustilai lalliis-loi lactories	sen	US cents	
Tariff I1 - Industrial			
1 – 100 units	24.0	5.1	
1 – 3000 units	25.0	5.3	
1 – Above 3000 units	26.0	5.4	
Minimum charge per month: RM10 (US\$2.11)			
Tariff I2 – Industrial Demand			
All units	21.7	4.6	
For each kW of maximum demand per month: RM16 (US\$3.38)			
Minimum charge: RM16 (US\$3.38) per kW x billing demand			
Tariff I3 Industrial Peak/Off-peak Demand			
Peak period (0700-2400 hours)	22.9	4.8	
Off-peak period (0000-0700 hours)	13.9	2.9	
For each kW of maximum demand per month during peak period:			
RM20 (US\$4.22)			
Minimum charge: RM20 (US\$4.22) per kW x billing demand			

Source: Syarikat SESCO Berhad - www.sesco.com.my

Water Rates

In Malaysia, water supply services are provided by the respective state water operator with exception to the the state of Sarawak where it is provided by regional water operators. In general, the water operators in Malaysia consist of water supply division under the Federal Government, corporatised entities under the State Government as well as private entity. In this regard, the water rates applicable in each state or region are as prescribed by the government in accordance with the law.

	per m³	
State	RM US cent	
Johor		
Industrial/Commercial		
0 - 35 m ³	2.80	0.59
More than 35 m ³	3.30	0.70
Minimum charge	30.00	6.33
Kedah		
Commercial		
0 - 50 m ³	1.40	0.29
51 - 200 m ³	1.50	0.32
201 – 350 m³	1.60	0.34
More than 350 m³	1.80	0.38
Minimum charge	15.00	3.17
(including high rise residential		
building, commercial building,		
shopping complex, plantation,		
farming, and swimming pool		
except hotel's swimming pool)		
Industrial, Hotel and		
Construction (temporary		
supply)		
0 – 1,000 m ³	1.40	0.29
1,001 – 10,000 m ³	1.60	0.23
10,001 – 10,000 m ³	1.80	0.34
More than 50,001 m ³	2.10	0.38
	15.00	3.17
Minimum charge (including swimming pool and	15.00	3.17
theme park)		
theme parky		
Special Industry		
0 – 10,000 m³	1.05	0.22
10,001 – 50,000 m ³	1.15	0.24
More than 50,000 m ³	1.20	0.25
Minimum charge	15.00	3.17
Kelantan		
Commercial	1.72	0.36
Minimum charge	17.20	3.63
Industrial		
$0 - 50 \text{ m}^3$	1.76	0.37
More than 50 m ³	1.80	0.38
Minimum Charge	17.70	3.73
Melaka		
Industrial/Commercial		
0 - 50 m ³	2.00	0.42
51 - 100 m ³	2.00	0.42
More than 100 m ³	2.05	0.45
Minimum charge	25.00	5.28
	23.00	3.20

presended by the government in the			
State	per m³		
	RM	US cents	
Negeri Sembilan			
Industrial/Commercial			
0 - 35 m ³	1.85	0.39	
More than 35 m ³	2.70	0.57	
Minimum charge	15.00	3.17	
Pahang			
Industrial/Commercial			
(Industrial use in the approved			
industrial zones)			
0 - 227 m ³	0.92	0.19	
More than 227 m ³	0.84	0.18	
Minimum charge	30.00	6.33	
Trade	1.45	0.31	
Minimum charge	20.00	4.22	
Doub Tundo	0.00	0.21	
Part-Trade	0.99 10.00	2.11	
Minimum charge	10.00	2.11	
Ports	1.45	0.31	
Pulau Pinang	11.12		
Industrial/Commercial			
(Trade normal)			
0 - 20 m ³	0.85	0.18	
21 - 40 m ³	1.05	0.22	
41 - 200 m³	1.30	0.27	
More than 200 m ³	1.45	0.31	
Minimum charge	12.00	2.53	
Trade (Special)			
Flat rate per m ³	3.00	0.63	
Minimum charge	12.00	2.53	
William Charge	12.00	2.55	
Trade (Shipping)			
Flat rate per m³	7.00	1.48	
Minimum charge	50.00	10.55	
Perak			
Industrial/Commercial			
0 - 10 m ³	1.20	0.25	
11-20 m ³	1.40	0.30	
More than 20 m³	1.61	0.34	
Minimum charge	12.00	2.53	
Perlis			
Industrial/Commercial			
Trade	1.30	0.27	
Minimum charge	8.00	1.69	
Part - Trade	1.10	0.23	
Minimum charge	5.00	1.06	

Water Rates

	pei	m³
State	RM	US cents
Terengganu	1	ob cents
Industrial	1.15	0.24
Minimum charge	50.00	10.55
ge	30.00	10.55
Commercial		
Less than 70 m ³	0.95	0.20
More than 70 m ³	1.15	0.24
Minimum charge	15.00	3.17
Federal Territory of Labuan		
Industrial/Commercial		
0 – 35 m ³	1.70	0.35
More than 35 m³	2.20	0.46
Minimum Charge	17.00	3.59
Selangor / Federal Territory of		
Kuala Lumpur & Putrajaya		
Industrial/Commercial		
0 - 35 m³	2.07	0.44
More than 35 m³	2.28	0.48
Minimum charge	36.00	7.60
(inclusive of Public swimming		
pool, service apartments and		
shop houses)		
Sabah		
Industrial		
0 – 70 m ³	1.60	0.34
More than 70 m ³	2.00	0.42
Minimum charge	70.00	14.77
Commercial		
0 – 70 m ³	1.60	0.34
More than 70 m ³	2.00	0.42
Minimum charge	22.50	4.75
Sarawak		
(Kuching, Sibu,Sri Aman, Miri,		
Limbang, Sarikei, Kapit)		
Commercial		
1-25 m ³	0.97	0.20
More than 25 m³	1.06	0.22
Minimum charge	22.00	4.64
Domostis/Commercial		
Domestic/Commercial 1-25 m ³	0.83	0.18
More than 25 m ³	0.83	0.18
Minimum charge	18.70	3.95
winimani charge	10.70	3.23
Industrial (except for Kuching		
and Sibu)		
1-25 m ³	1.05	0.22
More than 25 m³	1.32	0.28
Minimum charge	24.20	5.11

Chris	per m³		
State	RM	US cents	
Sarawak (Bintulu)			
Industrial			
0-23 m³ (min charge)	24.20	5.11	
More than 23 m ³	1.21	0.26	
Commercial			
0-23 m³ (min charge)	20.90	4.41	
More than 23 m ³	0.99	0.21	
Domestic/Commercial			
0-25 m ³	0.83	0.18	
More than 25 m³	0.95	0.20	
Minimum charge	18.70	3.95	
Sarawak			
(Other parts of Sarawak)			
Industrial			
0 - 25 m³	0.95	0.20	
More than 25 m³	1.20	0.25	
Minimum charge	22.00	4.64	
Commercial			
0 - 25 m³	0.88	0.19	
More than 25 m³	0.96	0.20	
Minimum charge	20.00	4.64	
Domestic/Commercial			
0 - 25 m³	0.75	0.16	
More than 25 m³	0.86	0.18	
Minimum charge	17.00	3.58	

 $Source: National\ Water\ Services\ Commission-www.span.gov. my$

Sewerage Rates

Indah Water Konsortium Sdn Bhd, a company owned by Minister of Finance Incorporated, is Malaysia's national sewerage company which has been entrusted with the task of developing and maintaining a modern and efficient sewerage system for all Malaysians. Since then, Indah Water has taken over the sewerage services from local authorities in all areas except the States of Kelantan, Sabah, Sarawak, Majlis Bandaraya Johor Bahru and Majlis Perbandaran Pasir Gudang.

Domestic Customers

Low cost houses and government quarters in categories F,G,H and I (receiving either Individual Septic Tank or Connected Sewerage Services)	RM2 (US\$0.42) per month
Houses in Kampung, New Villages and Estates (receiving either Individual Septic Tank or Connected Sewerage Services)	RM3 (US\$0.63) per month
Premises and government quarters in categories A,B,C,D and E receiving Individual Septic Tank Services.	RM6 (US\$1.27) per month
Premises and government quarters in categories A, B, C, D and E receiving connected Sewerage Services	RM8 (US\$1.69) per month

Industrial Customers

Industrial customers will be charged based on the type of sewerage services and the total number of employees.

Premises receiving Individual Septic Tanks Services	RM2.00 (US\$0.42) per head per month
Premises with Connected Sewerage Services	RM2.50 (US\$0.52) per head per month

Government Premises

Monthly sewerage service charges for Government premises is a sum of the **Basic Charge**, based on the type of sewerage services and **Excess Charge** based on average water consumption in excess of 100 meter cube (m^3).

	MONTHLY BASIC CHARGE	
Sewerage Services	Basic Charge (RM)	Basic Charge (US\$)
Connected Individual Septic Tank	40.00 25.00	8.44 5.28

MONTHLY EXCESS CHARGE			
Water Usage	Excess Charge (RM)	Excess Charge (US\$)	
Up to 100 m3 More than 100 m3 More than 200 m3	No charge 45 cent per m3 95 cent per m3	No charge 0.09 cent per m³ 0.02 cent per m³	

Commercial Customers

Monthly sewerage services charges for commercial premises is the sum of the *Basic Charge* based on the premises' *Annual Value* and the *Excess Charge* based on average water consumption in excess of 100 meter cube (m³).

		Monthly basic charge			
Annual Value of Property		Premises receiving connected sewerage services		indiv	es with idual tanks
RM	US\$	RM	US\$	RM	US\$
2,000 or less	422 or less	8	1.69	7	1.48
2,001 - 5,000	422 – 1,055	14	2.95	8	1.69
5,001 - 10,000	1,055 – 2,110	20	4.22	14	2.95
10,001 - 20,000	2,110 – 4,220	26	5.49	19	4.01
20,001 - 30,000	4,200 – 6,330	29	6.12	21	4.43
30,001 - 40,000	6,330 – 8,441	32	6.75	23	4.85
40,001 - 50,000	8,441 – 10,551	35	7.39	25	5.28
50,001 - 60,000	10,551 – 12,661	38	8.02	27	5.70
60,001 - 70,000	12,661 – 14,771	41	8.65	29	6.12
70,001 - 80,000	14,771 – 16,881	44	9.28	31	6.54
80,001 - 90,000	16,881 – 18,991	47	9.92	33	6.96
90,001 - 100,000	18,991 – 21,101	50	10.56	35	7.39
100,001 - 200,000	21,101 – 42,203	180	37.98	120	25.32
200,001 - 400,000	42,203 – 84,406	495	104	330	69.63
400,001 - 600,000	84,406 – 126,609	522	110	348	73.43
600,001 - 800,000	126,609 – 168,812	1,980	418	1,320	279
800,001 - 1,000,000	168,812 – 211,015	2,160	456	1,440	304
1,000,001 - 3,000,000	211,015 – 633,045	4,320	912	2,880	608
3,000,001 - 5,000,000	633,045 – 1,055,075	8,800	1,857	5,400	1,139
5,000,001 - 7,000,000	1,055,075 – 1,477,105	9,200	1,941	6,000	1,266
More than 7,000,000	More than 1,477,105	9,600	2,026	6,600	1,266

Monthly Excess Charge		
Water Usage	Excess Charge	
Up to 100 m ³ More than 100 m ³ but less than 200 m ³ More than 200 m ³	No charge 30 sen (<mark>US\$0.06</mark>) per m ³ 45 sen (<mark>US\$0.09</mark>) per m ³	

The excess charges are subject to an annual revision based on the water consumption data for the previous year that is obtained from the Water Authority.

Source: Indah Water Konsortium Sdn Bhd - www.iwk.com.my

Scheduled Waste Treatment Rates



Kualiti Alam Sdn. Bhd. (Cenviro. Sdn. Bhd.) is the designated company providing off-site scheduled waste treatment disposal services in Peninsular Malaysia. Its waste management centre is located at Bukit Nanas in Negeri Sembilan. For non-scheduled wastes, collection and disposal rates vary according to location and contractor.

A. Rates of Transportation Fees

		For 10 Tonner Per Pallet (RM)*/		Per Pallet (RM)**/(US\$)** and Skid Bin Per		For 3 Tonner Per Trip
Note	State	(US\$)*	1 st Tier	2 nd Tier	Per MT (RM)***/	(RM)****/ <i>(US\$)</i> ****
		Min. 10 pallet	Min. 18 pallet	Above 18 pallets	(US\$)***	
1	Negeri Sembilan	52.88 / 11.16	52.88 / 11.16	26.44 / 5.58	66.10 / <i>13.95</i>	470 / <mark>99</mark>
2	Kuala Lumpur	59.73 / 12.60	59.73 / 12.60	29.87 / 6.30	74.66 / <i>15.75</i>	470 / <mark>99</mark>
3	Melaka	60.71 / 12.81	60.71 / 12.81	30.36 / 6.41	75.89 / 16.01	500 / 106
4	Selangor	65.61 / <i>13.84</i>	65.61 / <i>13.84</i>	32.80 / 6.92	82.01 / <i>17.31</i>	470 / <mark>99</mark>
5	Perak	79.32 / 16.73	79.32 / 16.73	39.66 / 8.37	99.14 / 20.92	780 / 165
6	Johor	82.25 / <i>17.36</i>	82.25 / 17.36	41.13 / 8.68	102.82 / <i>21.70</i>	1,000 / <i>211</i>
7	Pahang	84.21 / <i>17.77</i>	84.21 / <i>17.77</i>	42.11 / 8.89	105.26 / 22.21	890 / 188
8	Penang	113.59 / 23.97	113.59 / 23.97	56.79 / 11. 98	141.98 / 29.96	890 / 188
9	Terengganu	180.17 / <i>37.98</i>	180.17 / 37.98	90.09 / 19.01	225.44 / 47.57	960 / 203
10	Kedah	181.15 / <u>38.23</u>	181.15 / <u>38.23</u>	90.58 / 19.11	226.44 / 47.78	1,000 / <i>211</i>
11	Kedah (Kulim)	142.24 / <u>30.01</u>	142.24 / <u>30.01</u>	71.12 / <i>15.01</i>	177.80 / <i>37.52</i>	890 / 188
12	Kelantan	183.11 / <u>38.63</u>	183.11 / <u>38.63</u>	91.56 / <i>19.32</i>	228.89 / 48.30	1,000 / <i>211</i>
13	Perlis	184.09 / 38.85	184.09 / <u>38.85</u>	92.04 / 19.42	230.11/ 48.56	1,170 / 247

Note A:

- The rates quoted is specially in relation to transportation by 10 Tonner Curtain Tautliner Truck (Curtian-Slider) for packaged Waste with a minimum pickup of ten (10) pallets and maximum pickup of twelve (12) pallets.
- The rates are quoted in two (2) tiers and specifically in relation to transportation by 20 Tonner Curtain Tautliner Truck (Curtainsider) for packaged Waste. The 1st tier for a minimum pickup of 18 pallets and the 2nd tier for any pallet above the minimum 18 pallets in the same consignment.
- *** The rates quoted are subject to further charges including but not limited to rental, handling and all the related costs. The minimum tonnage for collection is twelve (12) metric tonne for Skid Bin and fifteen (15) metric tonne for Tippe Truck.
- **** The minimum per trip is three (3) pallets and the maximum per trip is four (4) pallets.

Note B:

- The size of the pallets used for the purpose of this agreement is 120cm x 120cm which could cater for four (4) 200 litres drums per unit or 1m³ PP bag per unit.
- For ISO/IMO tank and other modes of approved transportation, KA will quote the rates separately subject to availability and on a case to case basis upon Customer's request. For the avoidance of doubt, the minimum tonnage for collection using ISO/IMO tank is eighteen (18) metric tonne.

B. Rates of Treatments Fees

Organic Wastes for Incineration

Description	RM	US\$
ВК	2,790	589
ML	2,700	570
EN	810	171
AQ	1,890	399
PW	3,600	760
SW	5,000	1,055

Inorganic Wastes for Physical/Chemical Treatment

Description	RM	US\$
Acid (Strong) – pH<4	2,255	476
Acid (Weak) – (pH4 –pH7)	1,620	342
Alkaline Waste Without Cyanide	1,620	342
Chromate Waste	1,980	418
Cyanide Waste	1,980	418
Mercury Waste	3,780	798
Acid (Weak) – (pH4 –pH7) Alkaline Waste Without Cyanide Chromate Waste Cyanide Waste	1,620 1,620 1,980 1,980	342 418 418

Tenorm Waste for Incineration

RM/MT	US\$/MT
5,000	1,055

Inorganic Waste for Direct Landfill

RM/MT	US\$/MT
495	104

Inorganic Wastes for Solidification

RM/MT	US\$/MT
810	171

Rubber Sludge Landfill

RM/MT	US\$/MT						
700	148						

Inorganic Waste for Cementation

RM/MT	US\$/MT					
900	190					

Clinical Waste Residue from Approved Treatment Facilities By DOE

RM/MT	US\$/MT
700	148

Source: Kualiti Alam Shd. Bhd. - www.cenviro.com

Gas and Fuel Costs

	Per litre			
	RM	US\$		
Petrol (Unleaded) - Retail RON 95	2.05	0.43		
RON 97 Diesel	3.95	0.83		
- Retail	2.15	0.45		

	Per kg				
	RM	US\$			
LPG					
- Retail					
10 kg	19.00	4.01			
12 kg	22.80	4.81			
14 kg	26.60	5.61			

Note: Kuala Lumpur prices quoted

Source: KPDNHEP. - http://www.kpdnhep.gov.my/

Telecommunications Rates

Package and pricing

The packages are terms 'BIZ' developed specially for businesses and associated numbers indicate the download speeds. UniFi mobile offers 3 packages & 5 packages for unifi BIZ, illustrated in below table:

UNIFI MOBILE

ONITHODIEL				
Type of Customers	unifi Mobile Biz 39	unifi Mobile Biz 59	unifi Mobile Biz 99	
Price / Month	RM39 / month (US\$8.23)	RM59 / month (US\$12.45)	RM59 / month (US\$12.45)	
Campaign Period		24th September 2020		
Plan Name in System	unifi Mobile Biz 39	unifi Mobile Biz 59	unifi Mobile Biz 99	
Data, Calls & Texts	5GB Data 50 Minutes Calls 25 SMS	10GB Data 100 Minutes Calls 25 SMS	10GB Data Unlimited Calls Unlimited SMS	
Hotspot	Deducted from quota	Deducted from quota	Available on Add-ons 1GB-RM15 500MB-RM8	
Contract Period	No Contract	No Contract	No Contract	
Sales Channels	TM Point	TM Point		
Remarks	Malaysian businesses with valid Business Registration Number (BRN) Charge after exceeded quota Speed Throttled down 128kbps RM 0.15/mins RM 0.15/SMS Applicable to change plan to unifi Mobile Biz Unlimited	Malaysian businesses with valid Business Registration Number (BRN) Charge after exceeded quota Speed Throttled down 128kbps RM 0.15/mins RM 0.15/SMS Applicable to change plan to unifi Mobile Biz Unlimited	Malaysian businesses with valid Business Registration Number (BRN) Price is RM79 for Non-Unifi Biz and Non Biz Broadband customers Charge after exceeded quota Speed Throttled down 128kbps RM 0.15/sMs Applicable to change plan to unifi Mobile Biz Unlimited	
Wiser Link	https://wiser.tm.o	com.my/SitePages/ViewProductDetails.	aspx?ID=2725	

UNIFI BIZ

	UNIFI BIZ 30MBPS	UNIFI BIZ 100MBPS	UNIFI BIZ 300MBPS	UNIFI BIZ 500MBPS	UNIFI BIZ 800MBPS	
Speed	Download: 30Mbps	Download: 100Mbps	Download: 300Mbps	Download: 500Mbps	Download: 800Mbps	
	Upload: 100Mbps	Upload: 50Mbps	Upload: 50Mbps	Upload: 100Mbps	Upload: 200Mbps	
Quota			UNLIMITED			
Complimentary Voice	FREE calls up to RM70 (US\$14.77) a month for local and national calls. Beyond call rates: • Free calls to fixed line • Calls to mobile at 8sen/min	FREE calls up to RM30 (U\$\$6.33) a month for local and national calls. Beyond call rates: • Calls to local numbers 4sen/minute • Calls to fixed line numbers 3sen/minute • Calls to mobile numbers 12sen/minute	FREE calls up to RM50 (US\$10.55) a month for local and national calls. Beyond call rates: • Free calls to fixed line • Calls to mobile at 12sen/min	FREE calls up to RM50 (US\$10.55) a month for local and national calls. Beyond call rates: • Free calls to fixed line • Calls to mobile at 12sen/min	FREE calls up to RM70 (US\$14.77) a month for local and national calls. Beyond call rates: • Free calls to fixed line • Calls to mobile at 8sen/min	
Equipment		Wir	eless Router DECT Ph	one		
Promo Price (monthly)	RM139 (US\$29.33)	RM139 (US\$29.33)	RM249 (US\$52.54)	RM299 (US\$63.09)	RM349 (US\$73.64)	

^{*} Prices fluctuate from time to time based on contracts and current crude oil market condition.



HIGH LEVEL CUSTOMER JOURNEY - FULFILMENT



SIGN UF

ADD-ONS

FULFILLMENT

ADVANCE PAYMENT*

BILL



Subscribe to unifi plans via channel:

- TMpoint
- Resseller
- TM Staff
- Online
- · Sales (SME/MEB)



Smart Device/ Mesh Wi-Fi/ unifi Plus Box



- Installation at customer's premise
- TM will ensure Wi-Fi coverage is optimized & devices are configure correctly



- Pay Advance payment within 10 days from installation date.
- √RM100 Consumer
- √RM200 Business
- √RM 500 Foreigner



 Customer will get the 1st month bill

Notes:

- For Solution i.e unifi Cloud Storage, unifi eCommerce Hub, Kaspersky Small Office Security customer will receive confirmation activation email once unifi order competed
- For Smart Device, customer will received via delivery within 30 working days after advance payment

HIGH LEVEL CUSTOMER JOURNEY - ASSURANCE (REACTIVE)



COMPLAINT

SHOOTING







 Customer call TM Contact Centre to report on service faulty



- TM Contact center try to resolve during 1st level trouble shooting.
- Customer will be advice on CPE replacement Option (renew contract / One time off payment) & On Site Support charges RM 50 upon site visit



- SDZ will trouble shoot at customer premise
- Upon completion, customer need to sign digital form.
- Restoration Acceptance Form (RAF) will be sent to customer via email



Charges will be imposed in customer next bill



HIGH LEVEL CUSTOMER JOURNEY - ASSURANCE (PROEACTIVE)



VALIDATION

SITE VISIT

BILL



 System CAMELIA detected unifi service faulty



 Customer will receive SMS Notification from 62100 or 6655 and in aps notification in the myunifi app



- Customer need to validate the link in the SMS /app notification to proceed with the ticket creation
- TM will resolve customer report within the next working day



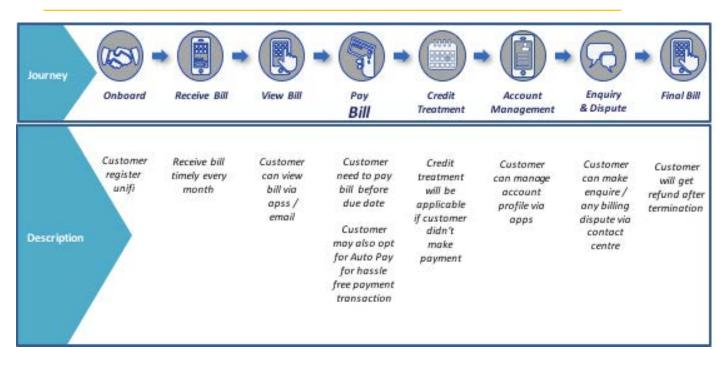
- SDZ will trouble shoot at customer premise
- Upon completion, customer need to sign digital form.
- Restoration Acceptance Form (RAF) will be sent to customer via email.



 Charges will be imposed in customer next bill

HIGH LEVEL CUSTOMER JOURNEY - BILLING





Source: Telekom Malaysia (https://www.tm.com.my)

Transportation Costs



Container Haulage Rates

Haulage base: Port Klang (North Port)

	Haulage Rates Road Tolls		FAF	Total			
Area	20' & 40'	(RM)	19.71% Period from	20 & 40′			
	(RM)	()	6 March 2021	RM	US\$		
PORT KLANG (Shah Alam)	533.00	19.80	105.05	657.85	138.82		
PETALING JAYA (Sungai Way)	605.00	23.20	119.25	747.45	157.72		
SELANGOR (Banting)	677.00	0.00	133.44	810.44	171.01		
PERAK (Tanjung Malim)	1,515.00 59.80		298.61	1,873.41	395.32		
PENANG (Butterworth/ Seberang Prai)	2,883.00	194.80	568.24	3,646.04	796.37		
KEDAH (Kulim)	2,847.00	240.00	561.14	3,648.14	769.81		
PERLIS (Kangar)	3,488.00	240.00	687.48	4,415.48	931.73		
NEGERI SEMBILAN (Nilai)	1,162.00	56.40	229.03	1,447.43	305.43		
MELAKA (Air Keroh Industrial Area)	1,762.00	103.40	347.29	2,212.69	466.91		
KELANTAN (Kota Bharu)	3,963.00	216.80	781.11	4,960.91	1,046.83		
PAHANG (Kuantan)	2,328.00	216.80	458.85	3,003.65	633.82		
TERENGGANU (Kerteh)	2,782.00	216.80	548.33	3,547.13	748.50		
JOHOR (Pasir Gudang)	2,818.00	211.00	555.43	3,584.43	756.37		

Note: FAF - Fuel Adjustment Factor

Source : Kontena Nasional



Ocean Freight Rates

Rates quoted are subject to:

- THL/THD/DOC and EDI
- BAF/ CAF/WAR RISK/ PEAK SEASON surcharges
- Changes based on market condition.

From Port Klang to :	20-ft container	40-ft container		
	US\$	US\$		
AUSTRALIA (Main ports)	3,300 - 4,000	6,500 – 7,900		
CHINA (Shanghai)	200 - 280	300 - 460		
EUROPE (Main ports)	5,800 - 6,500	11,500 – 12,900		
INDIA (Navasheva)	1,800 – 2,500	3,500 – 4,500		
JAPAN (Main ports)	450 - 600	800 - 1,000		
KOREA (Pusan)	450 - 550	750 - 1,000		
WEST MEDITERRANEAN (Main ports)	7,200 – 8,000	13,500 - 15,000		
NEW ZEALAND	4,300 – 4,600	8,500 – 9,000		
SOUTH AFRICA	5,200 – 6,200	9,500 – 11,300		

Note: Market rates subject to Demand vs Supply of space and varies on monthly basis. Information provided in the table latest as at 28 June 2022.

Source: Malaysia Shipowners' Association (MASA)

^{*}The hauliers rate mentioned is only average indicative rate obtained in 2011 before the implementation of the anti-competition act. Haulier's tariff is currently liberalized and is on willing buyer willing seller basis.



Various Malaysian and international companies provide courier services in Malaysia.



Estimated Delivery Time and Weight Limit



									Mi	IALATSIA	
Country	EDT	WLM	Country	EDT	WLM	Country	EDT	WLM	Country	EDT	WLM
A Afghanistan	5-7	30	E Eritrea	5-7	30	M Macedonia	5-7	30	S Solomon Islands	4-7	30
Albania	5-7	30	Estonia	3-4	30	Madagascar	5-7	30	Somalia	7-10	30
Algeria	5-7	30	Ethiopia	5-7	30	Malawi	4-6	20	South Africa	3-5	30
Andorra	5-7	30				Maldives	4-6	30	South Sudan	9-11	30
Angola	5-7	20	F Fiji	4-5	30	Mali	5-7	30	Spain	3-5	20
Antigua and Barbuda	5-7	30	Finland	4-6	30	Malta	5-7	30	Spain - Balearic Islands	9-11	30
Argentina	3-4	20	Finland - Aland Islands	9-11	30	Marshall Islands	5-7	30	Spain - Canary Islands	9-11	30
Armenia	5-7	30	France (FR)	4-6	30	Mauritania	5-7	30	Spanish Ter. of N. Africa	9-11	30
Aruba	5-7	20	FR - French Guiana	7-11	30	Mauritius	4-8	30	Sri Lanka	2-5	30
Australia Australia - Christmas Isl.	2-4 7-11	20 30	FR - French Polynesia	7-11 5-7	30 30	Mexico	3-5 9-11	30 30	Sudan Suriname	4-5 9-11	30 20
Australia - Coros Island	9-11	30	FR - Guadeloupe FR - Martinique	5-7	30	Micronesia (Caroline Isl.) Moldova	5-7	30	Swaziland	5-7	30
Australia - Cocos Islano Australia - Norfolk Island	6-8	30	FR - Marchique FR - Mayotte	7-11	30	Monaco	5-7	30	Sweden	4-7	30
Austria	3-5	30	FR - New Caledonia	5-9	20	Mongolia	5-7	20	Switzerland	3-6	30
Azerbaijan	5-7	30	FR - Reunion	7-11	30	Montenegro	5-7	30	Syrian Arab Republic	3-4	20
Azerbaijan	5-7	50	FR - Saint Barthelemy	5-7	30	Morocco	3-5	30	Syrian Arao Republic	2-4	20
B Bahamas	5-7	30	FR - Saint Martin	9-11	30	Mozambique	5-7	30	T Tajikistan	8-10	30
Bahrain	3-5	20	FR - St. Pierre & Miguelon	7-10	30	Myanmar	2-3	20	Tanzania	8-11	30
Bangladesh	3-5	30	FR - Wallis & Futuna Isl.	7-11	30	r-ryarirriai		LO	Thailand	2-3	20
Barbados	5-7	30	THE TRANSPORT OF STREET	,	50	N Namibia	4-6	30	Timor Leste	4-7	30
Belarus	5-7	30	G Gabon	5-7	30	Nauru	7-9	20	Togo	5-7	30
Belgium	4-7	30	Gambia	5-7	10	Nepal	2-4	30	Tonga	5-7	30
Belize	5-7	30	Georgia	5-7	30	Netherlands (NL)	5-7	30	Trinidad and Tobago	5-7	20
Benin	5-7	30	Germany	3-6	30	NL-Bonaire Sint Eustaius & Saba	5-8	30	Tunisia	3-7	20
Bhutan	5-6	30	Ghana	4-6	30	Netherlands Antilles	5-9	30	Turkey	3-5	30
Bolivia	5-7	30	Greece	3-5	30	New Zealand (NZ)	4-5	30	Turkmenistan	7-8	30
Bosnia & Herzegovina	5-8	30	Grenada	5-7	30	NZ - Cook Islands	7-11	30	Tuvalu	3-7	20
Botswana	5-7	30	Guatemala	5-7	30	NZ - Niue Islands	5-9	30			
Brazil	4-6	30	Guinea	5-7	30	NZ - Tokelau Islands	7-11	30	U Uganda	6-9	30
Brunei	2-4	30	Guinea-Bissau	5-7	30	Nicaragua	5-9	30	Ukraine	4-7	20
Bulgaria	3-4	30	Guyana	5-7	20	Niger Republic	5-7	30	United Arab Emirates	3-4	30
Burkina Faso	5-8	30				Nigeria	5-7	30	United Kingdom (UK)	3-5	30
Burundi	5-8	30	H Haiti	5-7	30	Norway	3-6	30	UK - Anguilla	5-7	20
			Honduras	5-7	30				UK - Ascension	9-11	30
C Cambodia	2-4	30	Hungary	4-6	30	0 Oman	3-5	30	UK - Bermuda	5-7	20
Cameroon	5-7	30							UK - British Virgin Isl.	5-7	30
Canada	4-7	30	I Iceland	3-5	30	P Pakistan	3-4	30	UK - Cayman Islands	5-7	10
Cape Verde	5-7	30	India	3-4	30	Palau	5-7	30	UK - Falkland Islands	7-11	30
Central African Rep.	5-7	30	Indonesia	2-4	30	Palestine	9-11	30	UK - Gibraltar	5-7	20
Chad	5-7	30	Iran	3-5	30	Panama	5-7	30	UK - Guernsey	5-7	30
Chile	4-6	30	Iraq	5-7	30	Papua New Guinea	3-4	30	UK - Isle of Man	9-11	30
China	2-4	30	Ireland	4-7	30	Paraguay	5-7	30	UK - Jersey	5-7	30
China - Hong Kong	2-4	30	Israel	9-11	30	Peru	5-7	30	UK - Montserrat	5-8	30
China - Macao	2-4	30	Italy	5-7	30	Philippines	2-4	20	UK - Pitcairn Islands	9-11	30
China - Taiwan	2-5	20			20	Poland	4-7	20	UK - St. Helena	7-10	30
Colombia	5-7	30	J Jamaica	5-7	30	Portugal	3-5	30	UK - Tristan Da Cunha	9-11	30
Comoros	5-7	30 30	Japan Jordan	2-4	30 30	O Outro	2.7	20	UK - Turks and Caicos Isl.	3-7 3-6	10
Congo Republic Costa Rica	7-11 5-7	30	1010411	4-6	30	Q Qatar	3-7	30	United States (US) US - Guam	5-7	30 30
Costa Rica Cote d' Ivoire	5-7 5-7	30	K Kazakhstan	4-6	20	R Romania	5-7	30	US - GUAITI US - Mariana Islands	5-7 7-11	30
Croatia	5-7	30	Kenya	4-0	30	Russian Federation	3-5	30	US - Puerto Rico	3-5	30
Cuba	4-7	10	Kiribati	5-7	30	Rwanda	5-7	30	US - Samoa	5-7	30
Curacao	5-7	30	Korea, North	4-5	30	RWallua	5-7	30	US - US Virgin Islands	7-11	30
	3-4	30	Korea, South	2-5	30	S Saint Kitts & Nevis	7-10	30	Uruguay	5-7	30
Cyprus Czech Republic	3-4	30	Kosovo	5-8	30	Saint Lucia	5-7	30	Uzbekistan	4-7	30
czecii Repoblic	5.0	50	Kuwait	5-6	30	St. Vincent & the Grenadines	7-10	20	Ozoekistari	77	50
D Dem. Rep. of Congo	5-7	20	Kyrgyzstan	5-6	30	Samoa (Western Samoa)	7-10	30	V Vanuatu	5-6	20
Denmark	3-5	30	Kyrgyzstari	3-0	30	San Marino	5-7	30	Vatican City	7-11	30
Denmark - Faroe Isl.	7-11	30	L Laos	3-5	30	Sao Tome and Principe	7-11	30	Venezuela	4-7	30
Denmark - Greenland	7-11		Latvia	5-7	30	Saudi Arabia	3-4	30	Vietnam	2-4	30
Diibouti	5-7	30	Lebanon	4-6	30	Senegal	5-7	30	viction		50
Dominica	5-7	20	Lesotho	5-7	30	Serbia	5-7	30	W Western Sahara	9-11	30
Dominican Republic	5-7	30	Liberia	7-11	30	Seychelles	5-7	30		2 11	50
Dominican Republic	5 /	50	Libya	5-7	30	Sierra Leone	5-7	30	Y Yemen	3-4	30
E Ecuador	5-7	30	Liechtenstein	3-5	30	Singapore	2-3	30	, remen	5-4	50
Egypt	4-6	30	Lithuania	5-7	30	Sint Maarten	5-7	30	Z Zambia	5-7	30
El Salvador	5-7	30	Luxembourd	3-5	30	Slovakia	3-8	30	Zimbabwe	5-7	30
Equatorial Guinea	5-7	20	-2/100013	55	50	Slovenia	5-7	30		5 /	50
Equatorial dollica	5,	LU				Statellia	3,	50			

NOTE:

<sup>The estimated delivery time listed applies between major cities for posting before cut-off time. Posting after cut-off time and delivery to areas outside of major cities may incur additional days.

Packets, envelopes with enclosures, documents, merchandises, etc. are subject to customs inspection and clearance which may incur additional 2 to 3 working days.

Items may be subject to additional control and domestic rules of the destination country. Where such circumstances occur, the sender or addressee is advised to deal directly with the relevant authorities in the destination country.

Maximum weight limit for document is 1Kg.

Please refer to the postage calculator at www.pos.com.my for available services.</sup>

LEGEND

⁻ EDT : Estimated Delivery Time (Working Days) - WLM : Weight Limit for Merchandise (Kg)





Zones



						MALAT	-10
Country	Zones	Country	Zones	Country	Zones	Country	Zones
A Afghanistan	7	E Eritrea	8	M Macedonia	6	S Solomon Islands	7
Albania	6	Estonia	8	Madagascar	8	Somalia	8
Algeria	7	Ethiopia	7	Malawi	7	South Africa	6
Andorra	8	сипоріа	, í	Maldives	5	South Sudan	8
Angola	8	F Fiji	6	Mali	8	Spain	6
-			6			'	
Antigua and Barbuda	8	Finland		Malta	6	Spain - Balearic Islands	8
Argentina	7	Finland - Aland Islands	8	Marshall Islands	8	Spain - Canary Islands	8
Armenia	7	France	6	Mauritania	8	Spanish Ter. of N. Africa	8
Aruba	8	France - French Guiana	8	Mauritius	6	Sri Lanka	4
Australia	4	France - French Polynesia	7	Mexico	7	Sudan	7
Australia - Christmas Island	8	France - Guadeloupe	8	Micronesia (Caroline Islands)	8	Suriname	8
Australia - Cocos Islands	8	France - Martinique	8	Moldova	8	Swaziland	7
Australia - Norfolk Island	8	France - Mayotte	8	Monaco	7	Sweden	7
Austria	7	France - New Caledonia	7	Mongolia	8	Switzerland	7
	7		8	-			8
Azerbaijan	/	France - Reunion		Montenegro	8	Syrian Arab Republic	8
		France - Saint Barthelemy	8	Morocco	6		
B Bahamas	8	France - Saint Martin	8	Mozambique	8	T Tajikistan	8
Bahrain	5	France - St. Pierre & Miquelon	8	Myanmar	4	Tanzania	7
Bangladesh	4	France - Wallis & Futuna Isl.	8			Thailand	2
Barbados	8	·-		N Namibia	7	Timor Leste	8
Belarus	6	G Gabon	8	Nauru	7	Togo	8
			7		5	-	6
Belgium	7	Gambia		Nepal		Tonga	
Belize	8	Georgia	8	Netherlands (NL)	6	Trinidad and Tobago	8
Benin	8	Germany	6	NL - Bonaire, Sint Eustaius & Saba	8	Tunisia	8
Bhutan	5	Ghana	7	Netherlands Antilles	8	Turkey	5
Bolivia	8	Greece	6	New Zealand (NZ)	5	Turkmenistan	8
Bosnia & Herzegovina	7	Grenada	8	NZ - Cook Islands	8	Tuvalu	8
Botswana	8	Guatemala	8	NZ - Niue Islands	8	101410	· ·
Brazil	8	Guinea	8	NZ - Tokelau Islands	8	U Uganda	8
Brunei	2	Guinea-Bissau	8	Nicaragua	8	Ukraine	6
Bulgaria	5	Guyana	8	Niger Republic	8	United Arab Emirates	5
Burkina Faso	7			Nigeria	7	United Kingdom (UK)	6
Burundi	8	H Haiti	8	Norway	7	UK - Anguilla	8
		Honduras	8			UK - Ascension	8
C Cambodia	3	Hungary	6	0 Oman	5	UK - Bermuda	8
Cameroon	8	riorigary	Ü	o dinan	3	UK - British Virgin Islands	8
		1. Indianal	7	D Delietes		_	
Canada	6	I Iceland	7	P Pakistan	4	UK - Cayman Islands	8
Cape Verde	8	India	4	Palau	8	UK - Falkland Islands	8
Central African Republic	8	Indonesia	2	Palestine	8	UK - Gibraltar	8
Chad	8	Iran	6	Panama	8	UK - Guernsey	8
Chile	8	Iraq	8	Papua New Guinea	7	UK - Isle of Man	8
China	3	Ireland	7	Paraguay	8	UK - Jersey	8
China - Hong Kong	3	Israel	8	Peru	8	UK - Montserrat	8
China - Macao	3	Italy	7		2	UK - Pitcairn Islands	8
		itaty	/	Philippines			
China - Taiwan	3			Poland	6	UK - St. Helena	8
Colombia	8	J Jamaica	8	Portugal	7	UK - Tristan Da Cunha	8
Comoros	8	Japan	4			UK - Turks and Caicos Isl.	8
Congo Republic	8	Jordan	6	Q Qatar	5	United States (US)	6
Costa Rica	8					US - Guam	8
Cote d' Ivoire	7	K Kazakhstan	8	R Romania	6	US - Mariana Islands	8
Croatia	6	Kenya	7	Russian Federation	6	US - Puerto Rico	8
Cuba	7	Kiribati	7	Rwanda	8	US - Samoa	8
				KWdIIUd	Ø		
Curacao	8	Korea, North	8			US - US Virgin Islands	8
Cyprus	6	Korea, South	4	S Saint Kitts & Nevis	8	Uruguay	8
Czech Republic	6	Kosovo	8	Saint Lucia	8	Uzbekistan	8
		Kuwait	6	St. Vincent & the Grenadines	8		
D Dem. Rep. of Congo	8	Kyrgyzstan	7	Samoa (Western Samoa)	7	V Vanuatu	7
Denmark	7	, 3,		San Marino	8	Vatican City	8
Denmark - Faroe Islands	8	L Laos	6	Sao Tome and Principe	8	Venezuela	8
				•			
Denmark - Greenland	8	Latvia	6	Saudi Arabia	5	Vietnam	2
Djibouti	8	Lebanon	6	Senegal	8		
Dominica	8	Lesotho	8	Serbia	6	W Western Sahara	8
Dominican Republic	8	Liberia	8	Seychelles	7		
•		Libya	6	Sierra Leone	8	Y Yemen	8
	-	Liechtenstein	8	Singapore	1		J
F Foundor			0	שוועמטטוע	1		
E Ecuador	7				0	7 Zambia	7
Egypt	6	Lithuania	6	Sint Maarten	8	Z Zambia	7
					8 8 8	Z Zambia Zimbabwe	7 8

NOTE
- The zoning is applicable for EMS Document & EMS Merchandise.





Rates



	Please refer to Zones classification									
Weight (kg)	Zone 1 (RM)	Zone 2 (RM)	Zone 3 (RM)	Zone 4 (RM)	Zone 5 (RM)	Zone 6 (RM)	Zone 7 (RM)	Zone 8 (RM)		
				Document						
0.5	62.40	97.50	104.00	113.10	130.00	149.50	169.00	195.00		
1.0	68.90	110.50	122.20	139.10	162.50	188.50	215.80	260.00		
				Merchandise						
0.5	65.00	110.50	136.50	149.50	175.50	188.50	221.00	260.00		
1.0	71.50	123.50	154.70	170.30	200.20	224.90	267.80	325.00		
1.5	78.00	136.50	172.90	191.10	224.90	261.30	314.60	390.00		
2.0	84.50	149.50	191.10	211.90	249.60	297.70	361.40	455.00		
2.5	91.00	162.50	209.30	232.70	274.30	334.10	408.20	520.00		
3.0	97.50	175.50	227.50	253.50	299.00	370.50	455.00	585.00		
3.5	104.00	188.50	245.70	274.30	323.70	406.90	501.80	650.00		
4.0	110.50	201.50	263.90	295.10	348.40	443.30	548.60	715.00		
4.5	117.00	214.50	282.10	315.90	373.10	479.70	595.40	780.00		
5.0	123.50	227.50	300.30	336.70	397.80	516.10	642.20	845.00		
5.5	130.00	240.50	318.50	357.50	422.50	552.50	689.00	910.00		
6.0	136.50	253.50	336.70	378.30	447.20	588.90	735.80	975.00		
6.5	143.00	266.50	354.90	399.10	471.90	625.30	782.60	1,040.00		
7.0	149.50	279.50	373.10	419.90	496.60	661.70	829.40	1,105.00		
7.5	156.00	292.50	391.30	440.70	521.30	698.10	876.20	1,170.00		
8.0	162.50	305.50	409.50	461.50	546.00	734.50	923.00	1,235.00		
8.5	169.00	318.50	427.70	482.30	570.70	770.90	969.80	1,300.00		
9.0 9.5	175.50 182.00	331.50 344.50	445.90	503.10 523.90	595.40	807.30 843.70	1,016.60	1,365.00		
			464.10		620.10		1,063.40	1,430.00		
10.0 11.0	188.50 201.50	357.50 383.50	482.30 518.70	544.70 586.30	644.80 694.20	880.10 952.90	1,110.20 1,203.80	1,495.00 1,625.00		
12.0	214.50	409.50	518.70	627.90	743.60	1,025.70	1,203.80	1,755.00		
13.0	227.50	435.50	591.50	669.50	793.00	1,025.70	1,391.00	1,885.00		
14.0	240.50	461.50	627.90	711.10	842.40	1,171.30	1,484.60	2,015.00		
15.0	253.50	487.50	664.30	752.70	891.80	1,244.10	1,578.20	2,145.00		
16.0	266.50	513.50	700.70	794.30	941.20	1,316.90	1,671.80	2,275.00		
17.0	279.50	539.50	737.10	835.90	990.60	1,389.70	1,765.40	2,405.00		
18.0	292.50	565.50	773.50	877.50	1,040.00	1,462.50	1,859.00	2,535.00		
19.0	305.50	591.50	809.90	919.10	1,089.40	1,535.30	1,952.60	2,665.00		
20.0	318.50	617.50	846.30	960.70	1,138.80	1,608.10	2,046.20	2,795.00		
21.0	331.50	643.50	882.70	1,002.30	1,188.20	1,680.90	2,139.80	2,925.00		
22.0	344.50	669.50	919.10	1,043.90	1,237.60	1,753.70	2,233.40	3,055.00		
23.0	357.50	695.50	955.50	1,085.50	1,287.00	1,826.50	2,327.00	3,185.00		
24.0	370.50	721.50	991.90	1,127.10	1,336.40	1,899.30	2,420.60	3,315.00		
25.0	383.50	747.50	1,028.30	1,168.70	1,385.80	1,972.10	2,514.20	3,445.00		
26.0	396.50	773.50	1,064.70	1,210.30	1,435.20	2,044.90	2,607.80	3,575.00		
27.0	409.50	799.50	1,101.10	1,251.90	1,484.60	2,117.70	2,701.40	3,705.00		
28.0	422.50	825.50	1,137.50	1,293.50	1,534.00	2,190.50	2,795.00	3,835.00		
29.0	435.50	851.50	1,173.90	1,335.10	1,583.40	2,263.30	2,888.60	3,965.00		
30.0	448.50	877.50	1,210.30	1,376.70	1,632.80	2,336.10	2,982.20	4,095.00		

NOTE:

- EMS published rate above is inclusive of 15% fuel surcharge and 15% handling surcharge in Ringgit Malaysia (RM).

 The posting rate will be determine by actual or volumetric weight, whichever is higher.

 All items sent via EMS should be clearly and truthfully declared in respect of content and value.

 Parcels/merchandise should be accompanied by commercial invoice or commercial pro-forma.

 Food items are not acceptable in some countries. For shipments containing food (including health or dietary supplements, food and colour additives) to USA, Prior Notice Confirmation Number has to be applied FDA, US through the following website: https://www.access.fda.gov/indexhtml#priors-fffective.org
- Effective on 1 December 2021.

For more information



www.pos.com.my



PosMalaysiaBerhad



pos4you

Source: Poslaju Malaysia (www.poslaju.com.my)

https://www.pos.com.my/send/pos-laju/international/express/express-mail-service-ems.html



From Kuala Lumpur to:

Destination	SCR*	Minimum	Rate	s/kg
Country	Item No.	Weight (kg)	RM	US\$
AUSTRALIA				
Perth		Minimum Normal	113.00 16.40	23.84 3.46
		45 250 500	13.00 11.08 10.46	2.74 2.34 2.21
Sydney		Minimum Normal 45 250	113.00 20.05 15.74 12.19	23.84 4.23 3.32 2.57
GERMANY		500	11.72	2.47
Cologne/ Frankfurt Hamburg/ Stuttgart		Minimum Normal 45 250	150.00 33.07 25.95 15.36	31.65 6.98 5.48 3.24
JAPAN				
Osaka/Tokyo		Minimum Normal 45	113.00 18.91 14.73	23.84 3.99 3.11
KOREA				
Seoul		Minimum Normal 45	113.00 20.93 16.25	31.65 4.42 3.43
UK				
London		Minimum Normal 45 250	150.00 35.63 27.87 15.68	31.65 7.52 5.88 3.31

Destination	SCR* Item	Minimum Weight	Rate	s/kg
Country	No.	(kg)	RM	US\$
USA				
New York		Minimum	165.00	34.82
		Normal	30.89	6.52
		45	24.89	5.25
		100	24.50	5.17
		200	22.88	4.83
		300	20.95	4.42
		400	20.73	4.73
		500	19.68	4.15
	4314	300	18.45	3.89
	4314	500	17.94	3.79
	4314	1000	17.35	3.66
	4416	100	18.11	3.82
	4416	500	17.53	3.70
	4416	1000	15.99	3.37
West Coast		Minimum	165.00	34.82
		Normal	29.24	6.17
		45	23.08	4.87
		100	22.88	4.83
		200	21.23	4.47
		300	19.33	4.08
		400	19.11	4.03
		500	18.03	3.80
	4314	300	16.78	3.54
	4314	500	16.26	3.43
	4314	1000	15.69	3.31
	4416	100	16.53	3.49
	4416	300	16.14	3.41
	4416	1000	14.02	2.96

Item No. 4314 - Electronic components (fabricated for electronic computers, auxiliary machines)

Item No. 4416 - Automobile radios, dictation machines, hearing aids, records, recording tape, recording wire, radios, televisions, sound recording sets, electric appliances, lighting fixtures, enamelled wire, insulated wire, telephone apparatus, telegraph apparatus, teletype apparatus, electronic tubes, semi-conductors.

Source: Quality Standards & Tariffs, MasKargo – www.maskargo.com

^{*}SCR=Specified Cargo Rates

Living in Malaysia



Rented Accommodation (Furnished)

	Prime Urban Residential Area in Kuala Lumpur (per month)			
	RM	US\$		
Houses				
Bungalow	3,000 – 55,000	633 – 11,606		
Double Semi-detached	2,500 – 17,000	528 – 3,587		
Terrace	300 – 18,000	63.30 – 3,798		
Apartments/Condominiums				
1-bedroom	400 – 10,000	84.41 – 2,110		
2-bedroom	650 – 18,000	137.16 – 3,798		
3-bedroom	700 – 40,000	147.71 – 8,441		

Sources: www.propertyguru.com.my



Golf Club Membership

Course: 9, 18, 27, 36 holes

Club Fees	RM	US\$
Corporate Membership (one nominee)	1,694 - 250,000	348- 52,753
Monthly Subscription*	64.00 – 300.00	13.50 – 63.30
Green Fees - Weekdays - Weekends	74.00 – 318.00 150.00 – 450.00	15.62 – 67.10 31.65 – 94.96

Sources: All golf club in Malaysia (https://www.golf.com.my)



International School Fees

There are more than 40 international schools registered with the Ministry of Education, Malaysia. These schools are located in the federal territories of Kuala Lumpur and Labuan, and the states of Johor, Kelantan, Melaka, Negeri Sembilan, Pahang, Penang, Perak, Sabah and Sarawak.

The fees shown below are from a cross-section of the schools and are calculated for a whole year.

The International School of Kuala Lumpur (American Curriculum)

Registration Fee	RM	US\$	Tuition Fee per annum	RM	US\$
Application	1,500	317	Prep. Reception	59,000	12,450
Membership admission	50	10.55	Prep. Junior	78,100	16,480
Annual society subscription	20	4.22	Prep. Senior to Grade 5	97,000	20,468
Prep. Reception & Prep. Junior	3,700	781	Grade 6 – 8	109,600	23,127
Prep. Senior	8,600	1,815	Grade 9 – 12	120,400	25,406
Grade 1-12	8,600	1,815			
Life Centred Education (LCE) Inclusion Program (Per Annum) Grade 1 to 12 students enrolledin the LCE	41,900	8,842			

Source: www.iskl.edu.my

https://www.iskl.edu.my/admissions/iskl-fees/

International School Fees

Garden International School, Kuala Lumpur (British Curriculum)

Registration Fee	RM	US\$	Tuition Fee per annum	RM	US\$	
Application Fee	1,300	274	Nursery	15,070	3,180	
Nursery & Reception (entering year 1)	10,000	2,110	Reception	17,920	3,781	
Registration fee	20,000	4,220	Year 1	23,680	4,997	
Year 1 to 13			Year 2	24,400	5,149	
			Year 3 & 4	27,070	5,712	
			Year 5 & 6	28,300	5,972	
			Year 7, 8	31,120	6,778	
			Year 9	32,590	6,877	
			Year 10 & 11	33,330	7,033	
			Year 12 & 13	33,810	7,134	
			*(1) This fee also covers technology resources for all year groups, as well as books and some stationery for EYC to Year 9. However, Cost of Uniform, Bus Services, CCAs, School Trips, Exam Fees and Ipads are not included in the fees listed (2) An additional 10% of the Tuition Fee is applied to students on the EAL programme in Years 7 to 9.			

Source: www.gardenschool.edu.my

https://www.gardenschool.edu.my/school-fees1/#giskl-fee-schedule

Australian International School, Kuala Lumpur

Registration Fee	RM	US\$	Tuition Fee + Technology Fee per annum	RM	US\$
Application fee			Nursery	10,176	2,147
- Early Year (Pre-School)	1,000	211	Preparation	10,176	2,147
- Foundation to Year 12	1,300	274	Foundation	13,170	2,779
			Year 1	13,880	2,929
Admission fee			Year 2	14,443	3,048
- Early Years & Foundation	10,000	2,110	Year 3	15,174	3,202
- Year 1 to Year 11	20,000	4,220	Year 4	15,756	3,325
			Year 5	16,753	3,535
			Year 6	17,765	3,749
			Year 7	18,343	3,871
			Year 8	18,920	3,992
			Year 9	20,375	4,299
			Year 10	21,033	4,438
			Year 11	21,223	4,478
			Year 12 (*3 payment peryear only)	28,296*	5,971*

Source: www.aism.edu.my

https://www.aism.edu.my/admissions/fee

French School, Kuala Lumpur (French Curriculum)

Registration Fee	RM	US\$	Tuition Fee per annum	RM	US\$
Initial Enrolment			Preschool		
TPS/PS/MS Classes	8,000	1,688	- Full rate (company rate)	37,663	7,932
Others levels	12,000	2,532	- Family rate (For student from	27,160	5,873
Deposit	12,000	2,532	any nationality)		
			Elementary		
			- Full rate (company rate)	44,160	9,300
			- Family rate (For student from	32,704	7,072
			any nationality)		
			Middle School		
			- Full rate (company rate)	52,900	11,141
			- Family rate (For student from	39,480	7,811
			any nationality)		
			High School		
			- Full rate (company rate)	57,500	12,133
			- Family rate (For student from	43,585	9,197
			any nationality)		

Source: www.lfkl.edu.my

https://www.lfkl.edu.my/school-fees/

International School Fees

Chinese Taipei School, Kuala Lumpur (Taiwan Curriculum)

Registration Fee	RM	US\$	Tuition Fee per annum	RM	US\$
Entrance Fee Parent Association Fee Miscellaneous Fee (Primary) Miscellaneous Fee (Junior) Miscellaneous Fee (Senior) – Arts	4,000 60 1,950 2,150 2,350	844 12.66 411 454 496	Primary School (Taiwan Student) Primary 1-2 Primary 3-4 Primary 5-6	4,100 4,300 4,500	865 907 950
Miscellaneous Fee (Senior) - Sciences	2,850	601	Primary School (Other Countries) Primary 1-2 Primary 3-4 Primary 5-6	6,110 6,310 6,510	1,289 1,332 1,374
			Junior High School (Taiwan Student) Junior 1 Junior 2 Junior 3	6,000 6,200 6,400	1,267 1,308 1,350
			Junior High School (Other Countries) Junior 1 Junior 2 Junior 3	8,210 8,410 8,610	1,732 1,775 1,817

Registration Fee	RM	US\$	Tuition Fee per annum	RM	US\$
			Senior High School – Arts (Taiwan Student) Senior 1 Senior 2 Senior 3	7,900 8,100 8,300	1,667 1,709 1,751
			Senior High School – Arts (Other Countries) Senior 1 Senior 2 Senior 3	10,310 10,510 10,710	2,176 2,218 2,260
			Senior High School – Sciences (Taiwan Student) Senior 1 Senior 2 Senior 3	- 8,100 8,300	- 1,709 1,751
			Senior High School – Sciences (Other Countries) Senior 1 Senior 2 Senior 3	- 11,010 11,210	- 2,323 2,365

Source: www.cts.edu.my

http://www.cts.edu.my/aboutus.php?au_cate=admission&au_id=36



Hotel Rates

Average published room rates in:

	Single / Double	
	RM*	US\$*
Kuala Lumpur		
5-Star Hotel	551.67	116.41
4-Star Hotel	381.67	80.53
3-Star Hotel	275.00	58.03
Penang		
5-Star Hotel	620.83	131.00
4-Star Hotel	393.97	83.13
3-Star Hotel	236.27	49.86

^{**} MAH Average published room rates 2022

Source: Malaysian Association of Hotels – www.hotels.org.my



Average Consultation Fees charged by General Practitioners

(a) First visit/ Initial Consultation

Item	Initial		
item	RM	US\$	
Consultation only			
Consultation with examination	10.00 – 35.00	2.11 – 7.39	
Consultation with examination and treatment plan			
Consultation after stipulated hours	Up to 50% above the usual rate		
House call or home visit	Up to 100% above the usual rate		

(b) Clinic without pharmaceutical services

ltem	Initial		
item	RM US\$		
Consultation only			
Consultation with examination	30.00 – 65.00	6.33 – 13.72	
Consultation with examination and treatment plan			
Consultation after stipulated hours	Up to 50% above the usual rate		
House call or home visit	Up to 100% above the usual rate		

Average Consultation Fees charged by Physicians, Paediatricians and Psychiatrists (Specialist Fee)

ltem	Initial		Initial		Follow-up	
Rem	RM	US\$	RM	US\$		
Consultation only						
Consultation with examination	80.00 – 235.00	16.88 – 49.59	40.00 – 105.00	8.44 – 22.16		
Consultation with examination and treatment plan						
Consultation after stipulated hours	Up to 50% above the usual rate					
House call or home visit	Up to 100% above the usual rate					

Source: MOH

Average Hospital Ward Charges

Category of Ward	Per night		
Category or ward	RM*	US\$*	
Single Bedded	120 – 430	25.32 – 90.74	
2-Bedded	136 – 168	28.70 – 35.45	
4-Bedded	80 – 118	16.88 – 24.90	
Itensive Care Unit (ICU)	380 - 480	80.19 -101.29	

Source:Private and Government Hospital

https://hsgbuloh.moh.gov.my/en/corporate/contact-us/hospital-information/15-pelawat/caj-dan-bayaran.html https://onedaymd.aestheticsadvisor.com/2014/10/private-hospital-room-rates-kl.html



Domestic Help

Category of Ward	Per month		
category or ward	RM	US\$	
Servant (foreign maid, full-time)	From 1200	From 527	
Driver (basic)	1,300	485	

Source:https://www.salaryexpert.com/salary/job/general-helper/malaysia

¹⁾ Seventh Schedule for General Practitioner' Clinic

²⁾ Private Healthcare Facilities and Services (Private Hospitals and Other Private Healthcare Facilities)(Amendment) Order 2013 – Amendment of Thirteen Schedule



Public Transport

	RM	US\$
Taxi Fares		
On Meter (by kilometre)		
- For the first 1 km	3.00	0.63
- For every subsequent 200m	0.25	0.05
Radiophone Charges		
- For every taxi call	2.00	0.42
- All luggage placed in the boot	free	free
Bus & Rail Fares		
RapidKL City Bus		
Zone 1,2,3 & 4	1.00 – 3.00	0.21 – 0.63
Zone 5,6,7 & 8	1.00 – 5.00	0.21 – 1.06
Bus Rapid Transit (BRT) - Integrated Transit System servicing	1.60– 5.30	0.34 – 1.12
the southeastern suburbs of Petaling Jaya, Malaysia.		
Klang Valley Intergrated Rail Transit		
(Services available only in Kuala Lumpur/ Selangor)		
Kelana Jaya Line	1.30 – 6.30	0.27 – 1.33
Ampang Line and Sri Petaling Line	1.20 – 9.60	0.25 – 2.03
KLIA Express (Standard Single Trip)	55.00	11.61
MRT	1.20 – 4.00	0.25 – 0.84
KL Monorail	1.30 – 6.10	0.27 – 1.29

Source: i) Syarikat Prasarana Negara Berhad (RapidKL) – www.prasarana.com.my https://myrapid.com.my/bus-train/rapid-kl/integrated-fare-table/

https://www.apad.gov.my/sumber-maklumat1/pekeliling/251-kadar-tambang-baharu-bagi-perkhidmatan-kenderaan-perkhidmatan-awam-kelas-teksi-dan-kereta-sewa/file

Average Domestic Airfares

Selected Destinations from Kuala Lumpur:

Location	Business Class		Economy	
Location	RM	US\$	RM	US\$
Penang	1,479	312	997	210
Langkawi	1,035	218	599	126
Johor Bahru	1,479	312	643	136
Kuantan	1,035	218	488	103
Terengganu	1,035	218	719	152
Kuching	1,376	290	764	161
Kota Kinabalu	2,031	429	913	193

Source: Malaysia Airlines System (MAS) – www.malaysiaairlines.com

ii) KLIA Express - www.kliaekspres.com

iii) APAD Malaysia - https://www.apad.gov.my

Dining Out in Malaysia

Prices quoted are for the city of Kuala Lumpur and would generally be lower for other locations in Malaysia.

	RM	US\$
Meal, inexpensive restaurant	10 - 25	2.18 – 3.63
Meal for 2 people, mid range restaurant, three-course	60 – 200	12.10 – 24.22
Mcmeal at mcdonalds (or equivalent combo meal)	15 - 20	2.66 – 3.63
KFC (snack plate)	17.99	3.32
Pizza Hut (size small – large 12-inch)	19.90 – 52.30	2.94 – 8.66
Sushi set meals	15.90 -21.90	3.85 – 5.30

Shopping in Kuala Lumpur

Kuala Lumpur is ranked as the best shopping city in Southeast Asia by Globe Shopper Index, cementing the capital city's position as a shopping paradise. It combined low prices with a good range of products in a large number of stores.

Product	RM	US\$
1 Pair of Jeans (Levis 501 Or Similar)	90 - 300	18.99 – 63.30
1 Summer Dress in a Chain Store (Zara, H&M,)	55.00 – 250	11.61 – 52.75
1 Pair of Nike Running Shoes (Mid-Range)	150 - 500	31.65 – 105.51
1 Pair of Men Leather Business Shoes	120 - 500	25.32 – 105.51
iPad Pro 12.9 inch M2 Wi-Fi 128GB	5,399	1,139
Nikon Z5 24-200mm	7,699	1,625
Canon EOS R10 (RF-S18-45mm f/4.5-6.3 IS STM)	4,399	928
iPhone 14 Pro Max 256 gb	6,299	1,329
13-inch MacBook Air (M1 Chip)	5,399	1,139
Samsung Q70B 65-Inch QLED 4K Smart TV QA65Q70BA	4,997	1,054



Prices of Selected Consumer Items

Prices in supermarkets

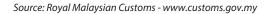
Product	RM	US\$
Milk (regular), (1 liter)	6.20 – 9.90	1.31 – 2.09
Loaf of Fresh White Bread (500g)	2.50 – 5.00	0.53 – 1.06
Rice (white), (1kg)	2.59 – 12.00	0.55 – 2.53
Eggs (regular) (12)	4.80 – 11.88	1.01 – 2.51
Local Cheese (1kg)	13.00 – 130.00	2.74 – 27.43
Chicken Breasts (Boneless, Skinless), (1kg)	7.99 – 25.00	1.69 – 5.28
Beef Round (1kg) (or Equivalent Back Leg Red Meat)	18.00 – 60.00	3.80 – 12.66
Apples (1kg)	6.00 – 16.00	1.27 – 3.38
Banana (1kg)	4.37 – 10.00	0.92 – 2.11
Oranges (1kg)	3.50 – 20.00	0.74 – 4.22
Tomato (1kg)	4.00 – 10.00	0.84 – 2.11
Potato (1kg)	2.39 – 8.00	0.50 – 1.68
Onion (1kg)	2.99 – 7.00	0.63 – 1.48
Lettuce (1 head)	2.00 – 5.50	0.42 – 1.16
Water (1.5 liter bottle)	1.50 – 4.00	0.32 – 0.84
Bottle of Wine (Mid-Range)	45.00 – 120.00	9.50 – 25.32
Domestic Beer (0.5 liter bottle)	7.00 – 15.00	1.48 – 3.17
Imported Beer (0.33 liter bottle)	8.50 – 25.00	1.79 – 5.28
Cigarettes 20 Pack (Marlboro)	17.40 – 21.00	3.67 – 4.43



Non-dutiable Goods

The following are some of the goods available free duty in Malaysia:

fountain pens, books, perfume, cosmetics, portable radios, watches, cameras, video cameras, calculators, computers, fishing equipment, golf clubs, tennis and badminton racquets, medical equipment, manicure preparations, e.g. nail polishers & varnishes, varnish removers, leather goods, e.g. shoes, handbags, wallets, purses, suitcases, travelling bags, briefcases.





Useful Addresses



Relevant Organisations

Federation of Malaysian Manufacurers

Wisma FMM
3, Persiaran Dagang
PJU 9, Bandar Sri Damansara
52200 Kuala Lumpur, Malaysia
Tel: (603) 6286 7200

Tel: (603) 6286 7200 Fax: (603) 6274 1266 / 7288 E-mail: webmaster@fmm.org.my Website: www.fmm.org.my

Companies Commission of Malaysia (SSM)

Menara SSM@Sentral No. 7, Jalan Stesen Sentral 5 Kuala Lumpur Sentral 50623 Kuala Lumpur Malaysia

Tel: (603)2299 4400 Hotline: (603) 2299 5500 Fax: (603) 2299 4411 E-mail: enquiry@ssm.com.my Website: www.ssm.com.my

Immigration Department of Malaysia (Ministry of Home Affairs)

Immigration Headquarters Level 1 – 7 (Podium No. 15, Persiaran Perdana, Precint 2 Federal Government Administrative Centre

62550 Putrajaya, Malaysia Tel: (603) 8880 1000 Fax: (603) 8880 1200 E-mail: pro@imi.gov.my Website: www.imi.gov.my

Employees Provident Fund (EPF)

Headquarters

Bangunan KWSP, Jalan Raja Laut 50350 Kuala Lumpur, Malaysia Tel: (603) 8922 6000 Fax: (603) 89226222 E-mail: enquiry@epf.gov.my Website: www.kwsp.gov.my

Indah Water Konsortium Sdn. Bhd.

No.44, Jalan Dungun, Damansara Heights, 50490, Kuala Lumpur Tel: (603) 2780 1100

Fax: (603) 2780 1101 E-mail: comms@iwk.com.my Website: www.iwk.com.my

Cenviro Sdn. Bhd.

13th Floor, Menara UEM Jalan Stesen Sentral 5 Kuala Lumpur Sentral 50470 Kuala Lumpur, Malaysia

Tel: (603) 2727 6100
Fax: (603) 2727 2100
E-mail: csd@cenviro.com
Website: www.cenviro.com

Inland Revenue Board

Level 15, Block 9
Government Office Complex
Jalan Duta, P.O. Box 11833
50758 Kuala Lumpur, Malaysia
Tel: (603) 6209 1000
Fax: (603) 6201 3372
E-mail: Ihdn@hasil.gov.my

Website: www.hasil.gov.my

MAS kargo

Malaysia Airlines Cargo Sdn. Bhd. 1M Floor, Zone C, Advanced Cargo Centre KLIA Free Commercial Zone Southern Support Zone Kuala Lumpur International Airport 64000 Sepang

Selangor, Malaysia
Tel: (603) 8777 2037
Fax: (603) 8783 3031
E-mail: rafidahjunaida.roslan
@malaysiaairlines.com
Website: www.maskargo.com

Malaysian Employers Federation (MEF)

3A06 - 3A07, Block A Pusat Dagangan Phileo Damansara II No. 15, Jalan 16/11, Off Jalan Damansara 46350 Petaling Jaya Selangor, Malaysia

Tel: (603) 7955 7778 Fax: (603) 7956 6353 / 7955 6808 / 9008 E-mail: mef-hq@mef.org.my Website: www.mef.org.my

MIMOS Berhad

Technology Park Malaysia 57000 Kuala Lumpur, Malaysia Tel: (603) 8995 5000 / 5150 Fax: (603) 8996 2755 E-mail: info@mimos.my Website: www.mimos.my

Ministry of Environment and Water

Level 1-4, Podium 2 & 3, Wisma Sumber Asli No.25, Persiaran Perdana, Percint 4 Federal Goverment Administrative Centre 62574 Putrajaya, Malaysia Tel: (603) 8871 2000 / 2200 Fax: (603) 8889 1973 / 75 Website: www.doe.gov.my

Malaysian International Chamber of Commerce and Industry (MICCI)

C-8-8, Block C, Plaza Mont' Kiara 2, Jalan Kiara, Mont' Kiara 50480 Kuala Lumpur, Malaysia Tel: (603) 6201 7708 Fax: (603) 6201 7705 E-mail: micci@micci.com Website: www.micci.com

Syarikat SESCO Berhad

Sarawak Energy Berhad, Menara Sarawak Energy, No. 1, The Isthmus, 93050 Kuching, Sarawak, Malaysia Tel: (6082) 388 388 Fax: (6082) 341 063

corpcomm

E-mail:

@sarawakenergy.com.my Website: www.sarawakenergy.com.my

Telekom Malaysia Berhad

Level 51, Menara Telekom (North Wing) Jalan Pantai Baru

50672 Kuala Lumpur, Malaysia
Tel: (603) 2240 1211 / 1221 / 1225
Fax: (603) 2283 2415 / 2284 8039
E-mail: feedback@tm.com.my
Website: www.t.m.com.my

Royal Malaysian Customs

Ministry of Finance Complex No. 3, Persiaan Perdana, Precint 2, Federal Government Administration Centre

62596 Putrajaya, Malaysia Tel: (603) 7806 7200 Fax: (603) 7806 7599

E-mail: kastam@customs.gov.my Website: www.customs.gov.my

Tenaga Nasional Berhad

129, Jalan Bangsar 59200 Kuala Lumpur Malaysia

Tel: (603) 2296 5566 Fax: (603) 2283 3686 E-mail: webadmin@tnb.com.my Website: www.tnb.com.my

Sabah Electricity Sdn. Bhd.

Wisma SESB Jalan Tunku Abdul Rahman 88673 Kota Kinabalu Sabah, Malaysia Tel: (6088) 282 699

Fax: (6088) 223320 E-mail: webmaster@sesb.com.my

E-mail: webmaster@sesb.com.my Website: www.sesb.com.my

Social Security Organisation (SOCSO) Headquarters

Menara PERKESO 281 Jalan Ampang 50538 Kuala Lumpur, Malaysia Tel: (603) 4264 5000 / 5755

Fax: (603) 4256 7798 E-mail: perkeso@perkeso.gov.my Website: www.perkeso.gov.my

MIDA State Offices

IOHOR

Malaysian Investment Development Authority No.5, 13th Floor Menara Tabung Haji

Jalan Ayer Molek 80000 Johor Bahru Johor Darul Ta'zim

Malaysia

(607) 224 5500 / 5057 Tel: (607) 224 2360 Fax: E-mail: johor@mida.gov.my

KEDAH & PERLIS

Malaysian Investment Development Authority

Level 4, East Wing

No. 88, Menara Bina Darulaman Berhad

Lebuhraya Darulaman 05100 Alor Setar Kedah Darul Aman Malaysia

Tel: (604) 731 3978 Fax: (604) 731 2439

E-mail: kedah@mida.gov.my

KELANTAN

Malaysian Investment Development Authority Level 5-C, Menara Pejabat Kelantan Trade Centre

Jalan Bayam 15200 Kota Bharu Kelantan Darul Naim Malaysia

Tel: (609) 748 3151 Fax: (609) 744 7294

E-mail: kelantan@mida.gov.my

MELAKA

Malaysian Investment Development Authority

Level 3, Menara MITC Kompleks MITC Jalan Konvensyen 75450 Ayer Keroh Melaka

Malaysia

Tel: (606) 232 2878 Fax: (606) 232 2875

E-mail: melaka@mida.gov.my

NEGERI SEMBILAN

Malaysian Investment Development Authority

Suite 13.01 & 13.02,13th Floor

Menara Zurich 70200 Seremban Negeri Sembilan Malaysia

Tel: (606) 762 7921 Fax: (606) 762 7879

E-mail: nsembilan@mida.gov.my

Malaysian Investment Development Authority

Tingkat 10 KLM, Menara Zurich

P.O. Box 178

Jalan Putra Square 6, Putra Square

25200 Kuantan Pahang Darul Makmur Malaysia Tel: (609) 513 7334

Fax: (609) 513 7333

E-mail: pahang@mida.gov.my

PFRAK

Malaysian Investment Development Authority Level 4, Perak Techno Trade Centre (PTTC)

Bandar Meru Raya Off Jalan Jelapang P.O.Box 210, 30720 lpoh Perak Darul Ridzuan

Malaysia Tel: (605) 5269 962 / 961 Fax: (605) 5279 960 E-mail: perak@mida.gov.my

PULAU PINANG

Malaysian Investment Development Authority Unit 14.01, 14th Floor, Menara Boustead Penang 39, Jalan Sultan Ahmad Shah 10050 Pulau Pinang

Malaysia

Tel: (604) 228 0575 Fax: (604) 228 0327

E-mail: penang@mida.gov.my

Malaysian Investment Development Authority Lot D9.4 & D9.5, 9th Floor Block D. Bangunan KWSP Karamunsing, P.O.Box 11915 88100 Kota Kinabalu

Sabah Malaysia

Tel: (6088) 211 411 / 230 411 Fax: (6088) 211 412 E-mail: sabah@mida.gov.my

SARAWAK

Malaysian Investment Development Authority Room 404, 4th Floor

Bangunan Bank Negara Malaysia Kuching

No. 147, Jalan Satok P.O. Box 716 93714 Kuching Sarawak, Malaysia

Tel: (6082) 254 251 / 237 484

Fax: (6082) 252 375

E-mail: sarawak@mida.gov.my

SELANGOR

Malaysian Investment Development Authority

Level 22, Wisma MBSA Persiaran Perbandaran 40000 Shah Alam Selangor, Malaysia Tel: (603) 5518 4260 Fax: (603) 5513 5392

E-mail: selangor@mida.gov.my

TERENGGANU

Malaysian Investment Development Authority Level 5, Menara Yayasan Islam Terengganu

Jalan Sultan Omar 20300 Kuala Terengganu Terengganu, Malaysia Tel: (609) 622 7200

Fax: (609) 623 2260

E-mail: terengganu@mida.gov.my

MIDA's Worldwide Network



Headquarters



Malaysian Investment Development Authority

MIDA Sentral

No.5, Jalan Stesen Sentral 5 Kuala Lumpur Sentral 50470 Kuala Lumpur, Malaysia

Tel: (603) 2267 3633 Fax: (603) 2274 7970

E-mail: investmalaysia@mida.gov.my

Website: www.mida.gov.my

ASIA PACIFIC

AUSTRALIA

Consul (Investment) / Director Consulate of Malaysia Level 6, 16 Spring Street Sydney N.S.W. 2000 Australia

(6102) 9251 1933 Tel: E-mail: sydney@mida.gov.my

PEOPLE'S REPUBLIC OF CHINA

Shanghai

Consul (Investment) / Director Consulate General of Malaysia Units 807-809, Level 8 Shanghai Kerry Centre No. 1515, Nanjing Road (West) Shanghai, 200040,

People's Republic of China Tel: (8621) 6289 4547 Fax: (8621) 6279 4009 E-mail: shanghai@mida.gov.my

Guangzhou

Director

Malaysian Investment Development Authority Unit 1804B-05

CITIC Plaza Office Tower

233 Tianhe Be Road Guangzhou 510610, People's Republic Of China

(8620) 8752 0739 Tel: (8620) 8752 0753 Fax:

E-mail: guangzhou@mida.gov.my

Beijing

Counselor (Investment) / Director Embassy of Malaysia (Investment Section) Malaysian Investment Development Authority Unit C,12th Floor, Tower A, Gateway Plaza No.18 Xiaguangli, East Third Ring North Road Choayang District, 100600 Beijing

People's Republic Of China (8610) 8440 0071/0072 Tel: (8610) 8440 0076 Fax: E-mail: beijing@mida.gov.my

INDIA

Consul (Investment) / Director Consulate General of Malaysia (Investment Section) 81 & 87, 8th Floor

3rd North Avenue, Maker Maxity Bandra Kurla Complex, Bandra (E)

Mumbai 400051, India

(9122) 2659 1155/ 1156 (9122) 2659 1154 Fax: E-mail: mumbai@mida.gov.my

JAPAN

Tokyo

Director

Malaysian Investment Development Authority

32F, Shiroyama Trust Tower 4-3-1, Toranomon, Minato-ku Tokyo 105-6032, Japan (813) 5777 8808 Tel:

(813) 5777 8809 Fax: E-mail: midatokyo@midajapan.or.jp Website: tokyo@mida.gov.my

Osaka

Director

Malaysian Investment Development Authority Mainichi Intecio 18F

3-4-5 Umeda, Kita-ku Osaka 530-0001, Japan (816) 6451 6661 Tel: (816) 6451 6626 Fax: osaka@mida.gov.my F-mail:

REPUBLIC OF KOREA

Counsellor (Investment) / Director (Malaysian Trade and Investment Centre) 17th Floor, Standard Chatered Bank Korea Limited Building

47, Jong-ro, Jongno-gu Seoul 03160, Republic of Korea (822) 733 6130 / 6131 (822) 733 6132 Fax: E-mail: seoul@mida.gov.my

SINGAPORE

Consul (Investment) / Director

Malaysian Investment Development Authority

No. 7, Temasek Boulevard 26 - 01, Suntec Tower One Singapore 038987

(65) 6835 9326 / 9580 / 7069 Tel:

Fax: (65) 6835 7926

singapore@mida.gov.my E-mail:

TAIWAN

Director (Investment)

Malaysian Friendship & Trade Centre Malaysian Investment Development Authority 12th Floor, Suite A, Hung Kuo Building

No.167, Tun Hua North Road, Song Shan District 10549 Taipei, Taiwan

Tel: (8862) 2718 6094 (8862) 2514 7581 Fax: E-mail: taipei@mida.gov.my

UNITED ARAB EMIRATES

Consul (Investment)/ Director

Consulate General of Malaysia (Investment Section)

Unit 2205, 22nd Floor, Tower A

Business Central Tower, Dubai Media City

P.O Box 502876

Dubai

United Arab Emirates

(9714) 4343 696 / 697 Tel: Fax: (9714) 4343 698 E-mail: dubai@mida.gov.my

MIDA's Worldwide Network

EUROPE

FRANCE

Director

Malaysian Investment Development Authority 42 Avenue Kleber 75116 Paris France

(331) 4727 3689 / 6696 Tel: E-mail: paris@mida.gov.my

GERMANY

Frankfurt

Director (Investment) / Director Consulate General of Malaysia (Investment Section) Level 9, HAT 64, Bleichstrasse 64-66 60313 Frankfurt am Main

Germany Tel: +49(0)69 8700 679-0 E-mail: frankfurt@mida.gov.my

Munich

Director

Malaysian Investment Development Authority 6th Floor, Bürkleinhaus Bürkleinstrasse 10 80538 Munich

Germany

(4989) 2030 0430 Tel: (4989) 2030 0431-5 Fax: E-mail: munich@mida.gov.my

TURKIYE

Consul (Investment)/Director

Consulate of Malaysia (Investment Section) Malaysian Investment Development Authority

APA-GIZ Plaza, Büyükdere Caddesi

No: 191 Level: 12, No:24 34330 Levent-İstanbul/TÜRKİYE. +90212 905 11 00 Tel: E-mail: istanbul@mida.gov.my

ITALY

Consul (Investment) / Director 2nd Floor, Via Alberico Albricci 9, 20122 Milan (MI)

Italy

+39 02 8909 382 4 Tel: +39 02 8909 545 418 Fax: E-mail: milan@mida.gov.my

SWEDEN

Economic Counsellor Embassy of Malaysia Karlavaegen 37 P.O. Box 26053 S-10041 Stockholm

Sweden

(46) 8440 8400 / 8440 8416 Tel:

(46) 8791 8761 Fax:

E-mail: stockholm@mida.gov.my

UNITED KINGDOM

Counsellor for Investment (Director) High Commission of Malaysia

Malaysian Investment Development Authority

17, Curzon Street London W1J 5HR **United Kingdom**

(4420) 7493 0616 Tel: Fax: (4420) 7493 8804 E-mail: london@mida.gov.my

UNITED STATES OF AMERICA

CHICAGO

Director

Malaysian Investment Development Authoriy John Hancock Center, Suite 1810 875 North Michigan Avenue Chicago, IL 60611, United States of America

(1312) 787 4532 Tel: (1312) 787 4769 Fax: E-mail: chicago@mida.gov.my

SAN JOSE

Director

Malaysian Investment Development Authority 226 Airport Parkway, Suite 480 San Jose, CA 95110

United States of America (1408) 392 0617 Tel: E-mail: sanjose@mida.gov.my

NEW YORK

Consul (Investment) / Director Consulate General of Malaysia Malaysia Investment Development Authority (Investment Section) 313 East, 43rd Street New York, NY 10017 **United States of America**

Tel: (1212) 687 2491 Fax: (1212) 490 8450 E-mail: newyork@mida.gov.my





Published by:

MALAYSIAN INVESTMENT DEVELOPMENT AUTHORITY

MIDA Sentral

No.5, Jalan Stesen Sentral 5 Kuala Lumpur Sentral

50470 Kuala Lumpur, Malaysia Tel : (603) 2267 3633 Fax : (603) 2274 7970

E-mail : investmalaysia@mida.gov.my

Website : www.mida.gov.my
Edition : 2022